

Chipsmall Limited consists of a professional team with an average of over 10 year of expertise in the distribution of electronic components. Based in Hongkong, we have already established firm and mutual-benefit business relationships with customers from, Europe, America and south Asia, supplying obsolete and hard-to-find components to meet their specific needs.

With the principle of "Quality Parts, Customers Priority, Honest Operation, and Considerate Service", our business mainly focus on the distribution of electronic components. Line cards we deal with include Microchip, ALPS, ROHM, Xilinx, Pulse, ON, Everlight and Freescale. Main products comprise IC, Modules, Potentiometer, IC Socket, Relay, Connector. Our parts cover such applications as commercial, industrial, and automotives areas.

We are looking forward to setting up business relationship with you and hope to provide you with the best service and solution. Let us make a better world for our industry!



Contact us

Tel: +86-755-8981 8866 Fax: +86-755-8427 6832

Email & Skype: info@chipsmall.com Web: www.chipsmall.com

Address: A1208, Overseas Decoration Building, #122 Zhenhua RD., Futian, Shenzhen, China







SUPERBRIGHT LED LAMP

VAOL-5MSBY2

Feature

- Low Power Consumption
- **High Intensity**
- I.C. compatible

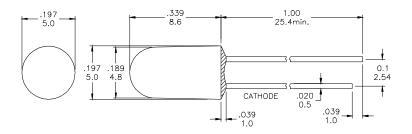
Applications

- 000000 Commercial Outdoor Sign Board
- Front Panel Indicator
- Dot-Matrix Module
- Automotive
- LED Bulb

Description

- These High Intensity LEDs are Based on InGaN/Sapphire Material Technology
- Emitted color:Blue
- Blue Diffusion Lens

Package Dimension



*Tolerance : $\pm \frac{0.01}{0.25}$ Unit : $\pm \frac{\text{inch}}{\text{mm}}$

Absolute Maximum Ratings at Ta=25℃

Symbol	Parameter Max.		Unit			
PD	Power Dissipation	100	mW			
VR	Reverse Voltage	5	V			
IAF	Average Forward Current	20	mA			
IPF	Peak Forward Current (Duty=0.1, 1kHz)	85	mA			
	Derating Linear Form 25°C	0.4	mA/°C			
Topr	Operating Temperature Range	-40 to +80	$_{\mathbb{C}}$			
Tstg	Storage Temperature Range	-40 to + 100	${\mathcal C}$			
Lead Soldering Temperature [1.6mm (0.063inch) From Body] 260°C For 5 Seconds.						

Electrical / Optical Characteristics and Curves at Ta=25°C

Symbol	Parameter	Test Condition	Min.	Тур.	Max.	Unit
VF	Forward Voltage	IF= 20 mA		3.5	4.0	V
IR	Reverse Current	VR = 5 V			100	μ A
$\triangle \theta$	Half Intensity Angle	IF= 20 mA		60		Deg.
IV	Luminous Intensity	IF= 20 mA		1500		mcd.
λd	Dominant Wavelength	IF= 20 mA		470		nm





Electrical Characteristics at Ta=25°C

Symbol		Iv		VF		λD
Parameter	Luminous Intensity		Forward Voltage		Dominant Wavelength	
Condition	IF=20mA		IF=20mA		IF=20mA	
Unit	mcd		V		nm	
	Grade	Range	Grade	Range	Grade	Range
	BIN 16	950~1300	P1	3.0~3.2	В5	460~465
	BIN 17	1300~1800	P2	3.2~3.4	В6	465~470
			P3	3.4~3.6	В7	470~475
			P4	3.6~3.8		
			P5	3.8~4.0		

Intensity: Tolerance of minimum and maximum = $\pm 15\%$

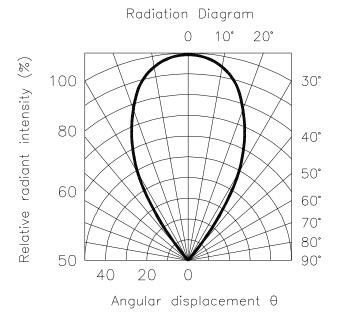
Vf: Tolerance of minimum and maximum = $\pm 0.05v$

NOTE:

- 1. Static electricity and surge damages the LED. It is recommend to use a anti-static wrist band or anti-electrostatic glove when handing the LEDs. All devices, equipment and machinery must be properly grounded.
- 2. Specific binning requirements -please contact our home office

Radiation Diagram

IF=20 mA 50% Power Angle Angle = 60°



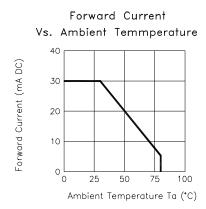


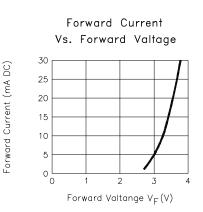


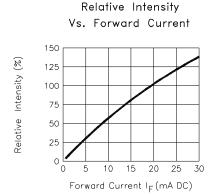


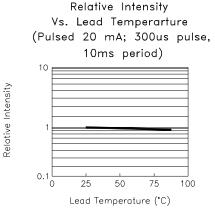
BLUE

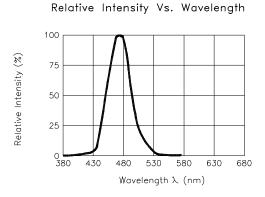
Typical Electro-optical Characteristic Curves (25°C Free Air Temperature Unless Otherwise Specified)

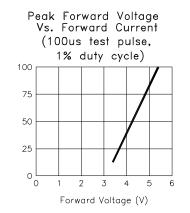












Forward Current (mA)

