imall

Chipsmall Limited consists of a professional team with an average of over 10 year of expertise in the distribution of electronic components. Based in Hongkong, we have already established firm and mutual-benefit business relationships with customers from, Europe, America and south Asia, supplying obsolete and hard-to-find components to meet their specific needs.

With the principle of "Quality Parts, Customers Priority, Honest Operation, and Considerate Service", our business mainly focus on the distribution of electronic components. Line cards we deal with include Microchip, ALPS, ROHM, Xilinx, Pulse, ON, Everlight and Freescale. Main products comprise IC, Modules, Potentiometer, IC Socket, Relay, Connector. Our parts cover such applications as commercial, industrial, and automotives areas.

We are looking forward to setting up business relationship with you and hope to provide you with the best service and solution. Let us make a better world for our industry!



Contact us

Tel: +86-755-8981 8866 Fax: +86-755-8427 6832 Email & Skype: info@chipsmall.com Web: www.chipsmall.com Address: A1208, Overseas Decoration Building, #122 Zhenhua RD., Futian, Shenzhen, China




OPTOELECTRONICS



DOT-MATRIX DISPLAY

VAOM-C/A12571G-BW/40



Product : 1.2" DOT-MATRIX DISPLAY

Part Number : VAOM-C12571G-BW/40 VAOM-A12571G-BW/40

Description Chip Material-G: GaP/GaP. Emitted Color: Yellow Green. Black Face & White Dot.

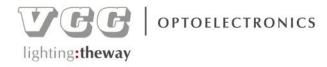
VAOM-C12571G-BW/40 Column Cathode, Row Anode.

VAOM-A12571G-BW/40 Column Anode, Row Cathode.









Absolute Maximum Ratings at Ta=25 $^\circ\!\mathrm{C}$

Symbol	Yellow Green	Unit	
PAD	70	mW	
-	0.33	mA⁄°C	
IAF	25	mA	
IPF	90	mA	
VR	5	V	
Topr	-25 to +85	°C	
Tstg	-25 to +85	°C	
	PAD - IAF IPF VR Topr	PAD 70 - 0.33 IAF 25 IPF 90 VR 5 Topr -25 to +85	

Electrical / Optical Characteristics and Curves at Ta=25 $^\circ\!\mathrm{C}$

Parameter	Symbol	Test Condition	Min.	Тур.	Max.	Unit
Forward Voltage per dot	VF	IF=20 mA		2.1	2.8	V
Luminous intensity per dot	IV	IF=20 mA		12		mcd.
Peak emission wavelength	λd	IF=20 mA		565		nm
Spectrum radiation bandwidth	$ riangle \lambda$	IF=20 mA		30		nm
Reverse Current	IR	VR=5 V			100	$\mu \mathbf{A}$

* Tolerance : \pm 20%.

190 bosstick blvd, ste 101 san marcos, ca 92069 **phone** 760.560.1300 **fax** 760.560.1301



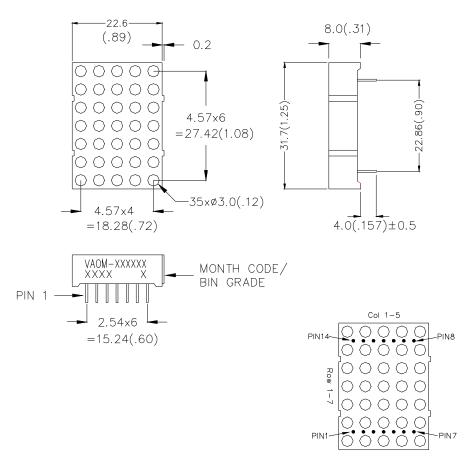


www.vcclite.com



Package Dimension & Internal Circuit

- * 1.2 inch (30.42mm) Matrix height.
- * 5*7 array.
- * Description: VAOM-C12571. Column Cathode , Row Anode .
- * Description: VAOM-A12571. Column Anode, Row Cathode.



NOTE:

- 1. All pins are Ø0.51(.02)
- 2. Dimension in millimeter (inch), and tolerance is ± 0.30 (.01) unless otherwise noted.

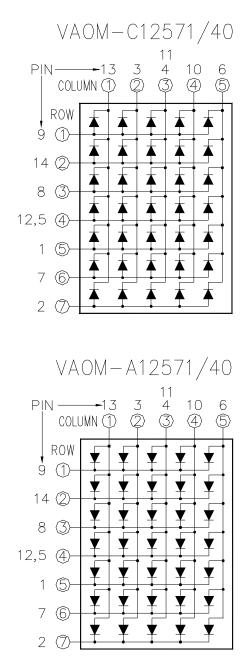
VER_B-08-12-P40



190 bosstick blvd, ste 101 san marcos, ca 92069 **phone** 760.560.1300 **fax** 760.560.1301 OPTOELECTRONICS



Internal Circuit



Cathode(−) → Anode(+)

VER_B-08-12-P40





190 bosstick blvd, ste 101 san marcos, ca 92069 **phone** 760.560.1300 fax 760.560.1301 OPTOELECTRONICS



GREEN

Typical Electro-optical Characteristic Curves (25°C Free Air Temperature Unless Otherwise Specified)

