imall

Chipsmall Limited consists of a professional team with an average of over 10 year of expertise in the distribution of electronic components. Based in Hongkong, we have already established firm and mutual-benefit business relationships with customers from, Europe, America and south Asia, supplying obsolete and hard-to-find components to meet their specific needs.

With the principle of "Quality Parts, Customers Priority, Honest Operation, and Considerate Service", our business mainly focus on the distribution of electronic components. Line cards we deal with include Microchip, ALPS, ROHM, Xilinx, Pulse, ON, Everlight and Freescale. Main products comprise IC, Modules, Potentiometer, IC Socket, Relay, Connector. Our parts cover such applications as commercial, industrial, and automotives areas.

We are looking forward to setting up business relationship with you and hope to provide you with the best service and solution. Let us make a better world for our industry!



Contact us

Tel: +86-755-8981 8866 Fax: +86-755-8427 6832 Email & Skype: info@chipsmall.com Web: www.chipsmall.com Address: A1208, Overseas Decoration Building, #122 Zhenhua RD., Futian, Shenzhen, China





OPTOELECTRONICS

SINGLE DIGIT DISPLAY

VAOS-C/A301G9-BW/40



Product : 0.30 " SINGLE DIGIT DISPLAY

Part Number : VAOS-C301G9-BW/40 VAOS-A301G9-BW/40

Description Chip Material-G: GaP/GaP. Emitted Color: Yellow Green. Black Face & White Segment.

VAOS-C301G9-BW/40 Common Cathode.

VAOS-A301G9-BW/40 Common Anode.

> 190 bosstick blvd, ste 101 san marcos, ca 92069

> > phone 760.560.1300

fax 760.560.1301







Absolute Maximum Ratings at Ta=25 $^\circ\!\mathrm{C}$

Symbol	Yellow Green	Unit	
PAD	70	mW	
-	0.33	mA∕°C	
IAF	25	mA	
IPF	90	mA	
VR	5	V	
Topr	-25 to +85	°C	
Tstg	-25 to +85	°C	
	PAD - IAF IPF VR Topr	PAD 70 - 0.33 IAF 25 IPF 90 VR 5 Topr -25 to +85	

Electrical / Optical Characteristics and Curves at Ta= 25° C

Parameter	Symbol	Test Condition	Min.	Тур.	Max.	Unit
Forward Voltage per segment	VF	IF=20 mA		2.1	2.8	V
Luminous intensity per segment	IV	IF=20 mA		3.5		mcd.
Peak emission wavelength	λd	IF=20 mA		565		nm
Spectrum radiation bandwidth	$ riangle \lambda$	IF=20 mA		30		Deg.
Reverse Current	IR	VR=5 V			100	$\mu \mathbf{A}$

* Tolerance : \pm 20%.



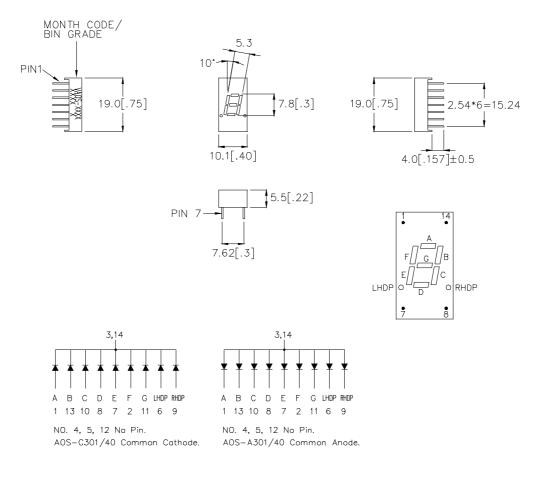




OPTOELECTRONICS

Package Dimension & Internal Circuit

- * 0.3" inch (7.8mm) Digit height.
- * Case mold type.
- * Wide viewing angle.



NOTE:

- All pins are Ø0.45(.02).
 Dimension in millimeter (inch), and tolerance is ±0.30 (.01) unless otherwise noted.

VER_C-10-09-P40

190 bosstick blvd, ste 101 san marcos, ca 92069

phone 760.560.1300

fax 760.560.1301



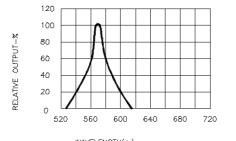


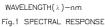
OPTOELECTRONICS



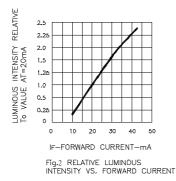
GREEN

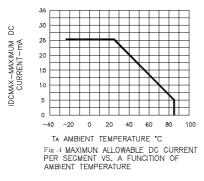
Typical Electro-optical Characteristic Curves (25°C Free Air Temperature Unless Otherwise Specified)





FORWARD CURRENT IF=mA





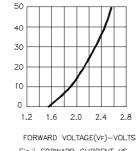


Fig.3 FORWARD CURRENT VS FORWARD VOLTAGE









www.vcclite.com