

Chipsmall Limited consists of a professional team with an average of over 10 year of expertise in the distribution of electronic components. Based in Hongkong, we have already established firm and mutual-benefit business relationships with customers from, Europe, America and south Asia, supplying obsolete and hard-to-find components to meet their specific needs.

With the principle of "Quality Parts, Customers Priority, Honest Operation, and Considerate Service", our business mainly focus on the distribution of electronic components. Line cards we deal with include Microchip, ALPS, ROHM, Xilinx, Pulse, ON, Everlight and Freescale. Main products comprise IC, Modules, Potentiometer, IC Socket, Relay, Connector. Our parts cover such applications as commercial, industrial, and automotives areas.

We are looking forward to setting up business relationship with you and hope to provide you with the best service and solution. Let us make a better world for our industry!



Contact us

Tel: +86-755-8981 8866 Fax: +86-755-8427 6832

Email & Skype: info@chipsmall.com Web: www.chipsmall.com

Address: A1208, Overseas Decoration Building, #122 Zhenhua RD., Futian, Shenzhen, China









- Low Cost
- Output Voltages from 5 to 24 V
- **PCB** Mounting
- Open Frame & Encapsulated Versions
- IT & Medical Approvals
- Class II Construction
- No Load Input Power < 0.3 W

Specification

Input

Input Voltage

Input Frequency Input Current

Inrush Current

Power Factor

No Load Input Power

Input Protection

90-264 VAC

• 47-63 Hz

0.5 A max at 90 VAC

40 A max at 240 VAC, cold start at 25 °C

• EN61000-3-2, class A

• <0.3 W

• Internal T2.0A/250 V fuse in line

Output

Output Voltage Initial Set Accuracy

Minimum Load

Start Up Delay

Start Up Rise Time Hold Up Time

Line Regulation

Load Regulation

Transient Response

· See table

±2% at 50% load

· No minimum load required

· 100 ms typical

• 5 ms typical at full load and 115 VAC

±0.5% max

• 2% max, 0-100% load

• 10% max. deviation, recovery to <1% within 500 µs for a 50% step load change

at 0.2 A/µs

Ripple & Noise

Overvoltage Protection • See table

Overload Protection

Temperature Coefficient

· See table

• 120-280 %, auto recovery

Short Circuit Protection • Trip and restart (hiccup mode)

• 0.2 %/°C

General

Efficiency

Isolation

Switching Frequency

MTBF

· See table

• 4000 VAC Input to Output

• 132 kHz typical

• 250 kHrs to MIL-HDBK-217F at 25 °C, GB

Environmental

Operating Temperature • 0 °C to +70 °C, derate from 100% load at

Cooling Operating Humidity

Storage Temperature

Vibration

50 °C to 50% load at 70 °C

Natural convection

• 5-90% RH, non-condensing

-20 °C to +80 °C

• 10-300 Hz, 2 g 15 mins/sweep. 30 mins for each of 3 axes

EMC & Safety

Emissions

Harmonic Currents

Voltage Flicker

ESD Immunity

Radiated Immunity

EFT/Burst

Surge

Conducted Immunity Magnetic Field **Dips & Interruptions**

Safety Approvals

• EN55011/22, level B conducted & radiated

EN61000-3-2, class A

EN61000-3-3

• EN61000-4-2, ±4 kV indirect contact, ±8 kV air, Perf Criteria A

• EN61000-4-3, 3 V/m, Perf Criteria A

• EN61000-4-4, level 2, Perf Criteria A

• EN61000-4-5 installation class 3, Perf Criteria A

• EN61000-4-6, 3 V, Perf Criteria A

• EN61000-4-8, 1 A/m, Perf Criteria A

• EN61000-4-11, 30% 10 ms. 60% 100 ms. 100% 5000 ms, Perf Criteria A, B, B

 EN60950-1, cUL60950-1, IEC60950-1. EN60601-1, cUL60601-1, IEC60601-1



Models and Ratings



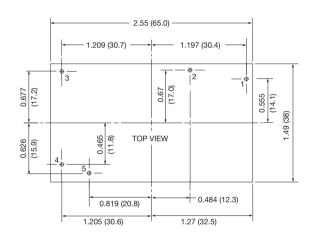
Output Power	Output Voltage ⁽²⁾	Output Current	Ripple & Noise ⁽¹⁾	OVP Setting ⁽³⁾	Efficiency ⁽⁵⁾	Model Number ⁽⁴⁾
10 W	5.0 V	2.00 A	100 mV	10.0 V	74%	VCP15US05
15 W	12.0 V	1.25 A	100 mV	20.0 V	82%	VCP15US12
15 W	15.0 V	0.90 A	150 mV	25.0 V	83%	VCP15US15
15 W	24.0 V	0.63 A	200 mV	35.0 V	84%	VCP15US24

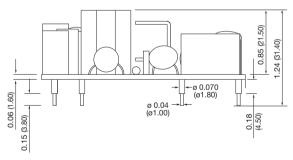
Notes

- 1. Measured at DC output connector using 20 MHz bandwidth and 0.1 µF ceramic capacitor in parallel with 10 µF electrolytic capacitor placed at connector terminals.
- 2. Other voltages between 5.0 V and 24 V are available, consult sales for details.
- 3. Typical trip point
- 4. For encapsulated versions, add suffix '-E' to the model number e.g VCP15US24-E.
- 5. Average of efficiencies measured at 25%, 50%, 75% & 100% load and 230 VAC input.

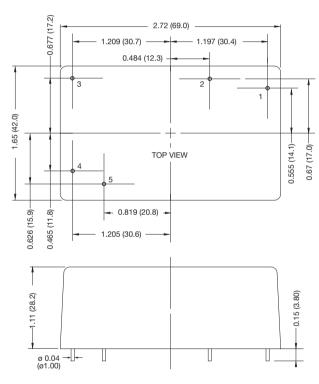
Mechanical Details

Open Frame Version





Encapsulated Version (-E)



Pin	Designation		
1	Live		
2	Neutral		
3	No connection		
4	Output -VE		
5	Output +VE		

Notes

- 1. All dimensions are in inches (mm).
- 2. Weight: Open frame versions: 0.09 lbs (40 g) approx. Encapsulated versions: 0.22 lbs (100 g) approx.
- 3. Tolerance: $x.xx = \pm 0.04$ ($x.x = \pm 0.1$); $x.xxx = \pm 0.2$ ($x.xx = \pm 0.5$)

