

Chipsmall Limited consists of a professional team with an average of over 10 year of expertise in the distribution of electronic components. Based in Hongkong, we have already established firm and mutual-benefit business relationships with customers from, Europe, America and south Asia, supplying obsolete and hard-to-find components to meet their specific needs.

With the principle of "Quality Parts, Customers Priority, Honest Operation, and Considerate Service", our business mainly focus on the distribution of electronic components. Line cards we deal with include Microchip, ALPS, ROHM, Xilinx, Pulse, ON, Everlight and Freescale. Main products comprise IC, Modules, Potentiometer, IC Socket, Relay, Connector. Our parts cover such applications as commercial, industrial, and automotives areas.

We are looking forward to setting up business relationship with you and hope to provide you with the best service and solution. Let us make a better world for our industry!



Contact us

Tel: +86-755-8981 8866 Fax: +86-755-8427 6832

Email & Skype: info@chipsmall.com Web: www.chipsmall.com

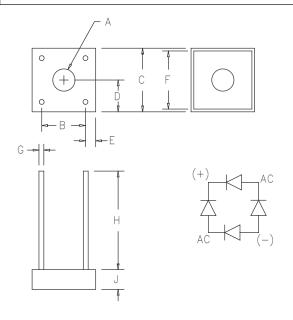
Address: A1208, Overseas Decoration Building, #122 Zhenhua RD., Futian, Shenzhen, China







Bridge Rectifiers VJ248M



Dim. Inches			Millimeter		
	Minimum	Maximum	Minimum	Maximum	Notes
А	.137	.167	3.84	2.21	Dia.
В	.411	.441	10.44	11.20	
С	.600	.620			
D	.295	.310			
E	.076	.096			
F	.545	.555	13.85	14.10	
G	.076	.096	.970	1.07	
Н	1.0 Min.		25.40 Min.		
J	.195	.215	4.95	5.46	

Microsemi	Peak Reverse
Catalog Number	Voltage
VJ248M	200V
VJ448M	400V
VJ648M	600V
VJ848M	800V
VJ1048M	1000V

- 10 Amps DC Output
- 100 Amp Surge Current
- VRRM to 1000V
- 2000V Isolation
- Glass Passivated Die
- ROHS Compliant

Electrical Characteristics

DC current output Maximum surge current Max. I²t for fusing

Max. peak forward voltage per leg Max. peak reverse current per leg

lo 10 Amps I FSM 100 Amps 12t 41 A2s VFM 1.3 Volts IRM 5µA

TC = 95°C 8.3ms, half sine

 ${}^{l}_{V}FM = 1.0A; {}^{T}_{J} = 25 {}^{\circ}C {}^{*}$

*Pulse test: Pulse width 300 µsec, Duty cycle 2%

Thermal and Mechanical Characteristics

Storage temperature range Operating junction temp range Maximum thermal resistance Mounting torque Weight

TSTG TJ Rejc

-55°C to 175°C -55℃ to 175℃ 3°C/W Junction to case 12-15 inch pounds (#6 screw) .14 ounces (4.5 grams) typical



VJ248M VJ1048M

Figure 1 Typical Forward Characteristics — Per Leg

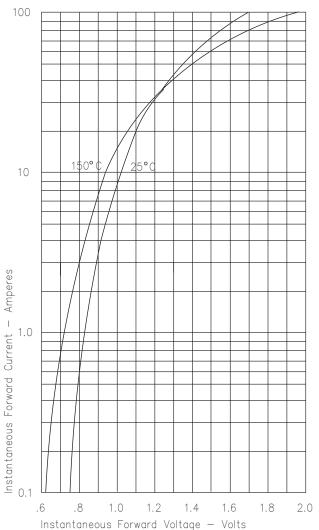
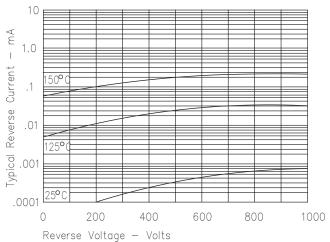


Figure 3 Forward Current Derating — Per Leg 180 0| Maximum Allowable Case Temperature 160 140 120 100 80 60 40 0 2 6 8 10 12 16 18 20 DC Forward Current - Amperes

Figure 2 Typical Reverse Characteristics — Per Leg





www.microsemi.com

DISCLAIMER

The information contained in the document (unless it is publicly available on the Web without access restrictions) is PROPRIETARY AND CONFIDENTIAL information of Microsemi and cannot be copied, published, uploaded, posted, transmitted, distributed or disclosed or used without the express duly signed written consent of Microsemi. If the recipient of this document has entered into a disclosure agreement with Microsemi, then the terms of such Agreement will also apply. This document and the information contained herein may not be modified, by any person other than authorized personnel of Microsemi. No license under any patent, copyright, trade secret or other intellectual property right is granted to or conferred upon you by disclosure or delivery of the information, either expressly, by implication, inducement, estoppels or otherwise. Any license under such intellectual property rights must be approved by Microsemi in writing signed by an officer of Microsemi.

Microsemi reserves the right to change the configuration, functionality and performance of its products at anytime without any notice. This product has been subject to limited testing and should not be used in conjunction with life-support or other mission-critical equipment or applications. Microsemi assumes no liability whatsoever, and Microsemi disclaims any express or implied warranty, relating to sale and/or use of Microsemi products including liability or warranties relating to fitness for a particular purpose, merchantability, or infringement of any patent, copyright or other intellectual property right. Any performance specifications believed to be reliable but are not verified and customer or user must conduct and complete all performance and other testing of this product as well as any user or customers final application. User or customer shall not rely on any data and performance specifications or parameters provided by Microsemi. It is the customer's and user's responsibility to independently determine suitability of any Microsemi product and to test and verify the same. The information contained herein is provided "AS IS, WHERE IS" and with all faults, and the entire risk associated with such information is entirely with the User. Microsemi specifically disclaims any liability of any kind including for consequential, incidental and punitive damages as well as lost profit. The product is subject to other terms and conditions which can be located on the web at http://www.microsemi.com/legal/tnc.asp

Life Support Application

Seller's Products are not designed, intended, or authorized for use as components in systems intended for space, aviation, surgical implant into the body, in other applications intended to support or sustain life, or for any other application in which the failure of the Seller's Product could create a situation where personal injury, death or property damage or loss may occur (collectively "Life Support Applications").

Buyer agrees not to use Products in any Life Support Applications and to the extent it does it shall conduct extensive testing of the Product in such applications and further agrees to indemnify and hold Seller, and its officers, employees, subsidiaries, affiliates, agents, sales representatives and distributors harmless against all claims, costs, damages and expenses, and attorneys' fees and costs arising, directly or directly, out of any claims of personal injury, death, damage or otherwise associated with the use of the goods in Life Support Applications, even if such claim includes allegations that Seller was negligent regarding the design or manufacture of the goods.

Buyer must notify Seller in writing before using Seller's Products in Life Support Applications. Seller will study with Buyer alternative solutions to meet Buyer application specification based on Sellers sales conditions applicable for the new proposed specific part.

