

Chipsmall Limited consists of a professional team with an average of over 10 year of expertise in the distribution of electronic components. Based in Hongkong, we have already established firm and mutual-benefit business relationships with customers from, Europe, America and south Asia, supplying obsolete and hard-to-find components to meet their specific needs.

With the principle of "Quality Parts, Customers Priority, Honest Operation, and Considerate Service", our business mainly focus on the distribution of electronic components. Line cards we deal with include Microchip, ALPS, ROHM, Xilinx, Pulse, ON, Everlight and Freescale. Main products comprise IC, Modules, Potentiometer, IC Socket, Relay, Connector. Our parts cover such applications as commercial, industrial, and automotives areas.

We are looking forward to setting up business relationship with you and hope to provide you with the best service and solution. Let us make a better world for our industry!



Contact us

Tel: +86-755-8981 8866 Fax: +86-755-8427 6832

Email & Skype: info@chipsmall.com Web: www.chipsmall.com

Address: A1208, Overseas Decoration Building, #122 Zhenhua RD., Futian, Shenzhen, China









Features/Benefits

- International listings
- Quick connect termination
- Wire leads and harnesses available

Typical Applications

- Business machines
- Point-of-sale terminals
- **Computers**



Specifications

CONTACT RATING: 4 AMPS @ 125 V AC; 2 AMPS @ 250 V AC (UL/CSA). 2 AMPS @125 V AC; 1 AMP @250 V AC T65 (VDE).

ELECTRICAL LIFE: 10,000 make-and-break cycles at full load. CONTACT RESISTANCE: Below 10 m Ω typ. initial @

2-4 V DC, 100 mA, for both silver and gold plated contacts. INSULATION RESISTANCE: $10^9 \Omega$ min.

DIELECTRIC STRENGTH: 1,000 Vrms min. @sea level.

INDEXING: 45°, 2-4 positions. 90°, 2 positions.

Materials

LOCK: Zinc alloy with with stainless steel facing

(4 tumbler single bitted lock and 6 tumbler tubular lock).

KEYS: Two nickel plated brass keys with code number (4 tumbler lock). Two die cast chrome plated zinc alloy keys (6 tumbler lock).

SWITCH HOUSING: Glass filled 6/6 nylon (UL 94V-0).

CONTACTS & TERMINALS: Copper, silver plated.

MOUNTING NUT: Zinc alloy or steel, nickel plated or bright zinc plated.

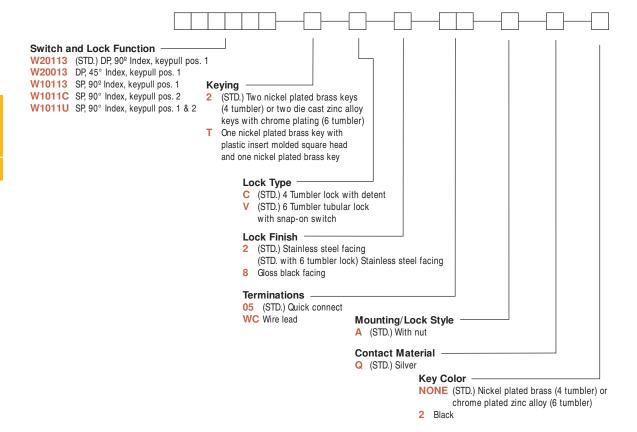
MOUNTING CLIP: Steel, nickel or bright zinc plated.

LOCKING RING: 6/6 nylon (UL 94V-2).

NOTE: Specifications and materials listed above are for switchlocks with standard options. For information on specific and custom switchlocks, consult Customer Service Center,

Build-A-Switch

To order, simply select desired option from each category and place in the appropriate box. Available options are shown and described on pages L-45 thru L-47. For additional options not shown in catalog, consult Customer Service Center.





Dimensions are shown: IN (mm) Dimensions subject to change

SWITCH AND LOCK FUNCTION

			CONNECTED TERMINALS						
NO. TUMBLERS	NO. POLES	MODEL NO.	POS. 1	POS. 2	POS. 3	POS. 4	KEY PULL POSITIONS	LOCK CONFIGURATION	INDEXING
4 & 6	SP DP	W10013 W20013	8-1 8-1, 4-5	1-2 1-2, 5-6	2-3 2-3, 6-7		Position 1	POS. 1	45º
4 & 6	SP DP	W10113 W20113	8-1 8-1, 4-5	2-3 2-3, 6-7			Position 1	POS. 1 2	
4	SP	W1011C	8-1	2-3			Position 2	POS. 1	90º
4 & 6	SP	W1011U	8-1	2-3			Positions 1 & 2	POS. 1	

All models • 🗫 🍪 • with all options, see page L-47.

LEGEND

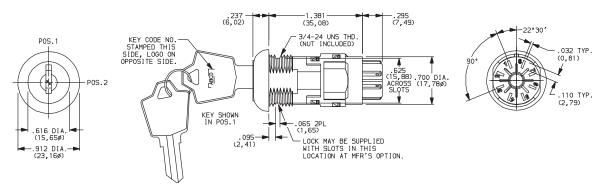
- = Detent Positions (45º or 90º)
- Exercise the second of the second of
- = Stop Positions

TERMINAL NUMBERS



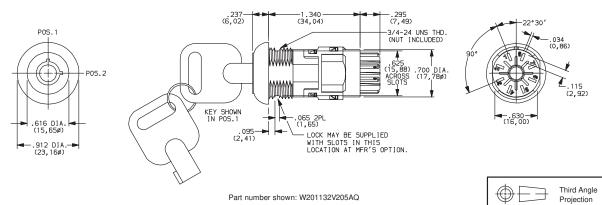
Terminal numbers molded on housing.

4 Tumbler



Part number shown: W201132C205AQ

6 Tumbler



L-45

ITT Industries

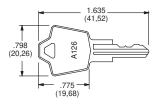
Cannon

OPTION CODE	KEY OPTIONS	CODE NO. ON KEY	CODE NO. ON LOCK
2	(STD.) 2 NICKEL PLATED BRASS KEYS (4 TUMBLER)) OR 2 DIE CAST CHROME PLATED ZINC ALLOY KEYS (6 TUMBLER)	YES	NO
Т	1 NICKEL PLATED BRASS KEY WITH PLASTIC INSERT MOLDED SQUARE HEAD & 1 NICKEL PLATED BRASS KEY	YES	NO

NOTE: All orders keyed alike, standard. For more than one key code, replacement keys,
or other special features, consult Customer Service Center

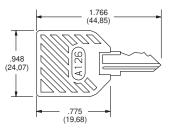
OPTION CODE	KEY COLOR
NONE	(STD.) NICKEL PLATED BRASS (4 TUMBLER) OR CHROME PLATED ZINC ALLOY (6 TUMBLER)
2	BLACK

NICKEL PLATED BRASS KEY



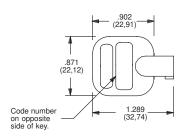
Key part number: 115140126

NICKEL PLATED BRASS KEY WITH PLASTIC INSERT MOLDED SQUARE HEAD



Key part number: 11599112602

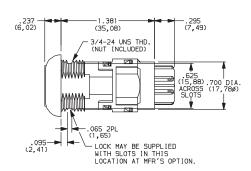
CHROME PLATED ZINC ALLOY KEY



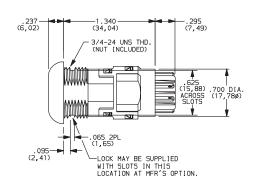
Key part number: 363C1AAAA

LOCK TYPE ______

(STD.) 4 TUMBLER LOCK WITH ADDED DETENT



(STD.) 6 TUMBLER TUBULAR LOCK



LOCK FINISH



(STD.) STAINLESS STEEL FACING

Switchlock







Available with V lock type only.





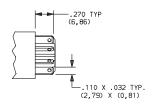
Cannon

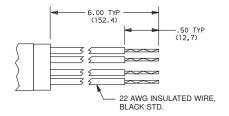


Dimensions are shown: IN (mm) Dimensions subject to change

TERMINATIONS ---

05 (STD.) QUICK CONNECT WC WIRE LEAD

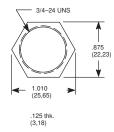




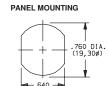
NOTE: Other colors and lengths available, consult Customer Service Center. UL style 1015.

MOUNTING/LOCK STYLE

(STD.) WITH NUT



Nut part number: 175050700



OPTION CODE	MOUNTING STYLE	PANEL THICKNESS	
А	(STD.) WITH NUT	.195 (4,95) max.	

Switch and Lock Assembly Instructions

- 1. Place lock assembly in mounting hole on panel, secure with mounting nut.
- 2. Align keying tab on switch assembly with keying slot on lock assembly.
- 3. Snap assemblies together.
- 4. Switch installation is permanent. Switch cannot be removed from lock after assembly. Attempting to separate switch and lock may cause damage to switchlock.

CONTACT MATERIAL



OPTION CODE CONTACT AND TERMINAL MATERIAL		RATINGS		
Q (STD.)	SILVER ¹	POWER	4 AMPS @125 V AC; 2 AMPS @250 V AC (UL/CSA). 2 AMPS @125 V AC; 1 AMP @250 V AC, T65 (VDE).	

CONTACT MATERIAL/APPLICATION RECOMMENDATIONS-SEE SECTION N.

¹ CONTACTS & TERMINALS: Copper, silver plated (standard with all termination options).







Material: Brass Finish: Nickel plate



Key Code: A126 PART NO. (ONE KEY) 1159112602 BLACK

Material: Brass Finish: Nickel plate 6/6 Nylon insert molded head



Key Code: AAAA PART NO. (ONE KEY) 363C1AAAA

Material: Zinc Alloy Finish: Chrome plate

NOTE: Additional nuts available separately, see section N. Other key colors available, consult Customer Service Center.



