

Chipsmall Limited consists of a professional team with an average of over 10 year of expertise in the distribution of electronic components. Based in Hongkong, we have already established firm and mutual-benefit business relationships with customers from, Europe, America and south Asia, supplying obsolete and hard-to-find components to meet their specific needs.

With the principle of "Quality Parts, Customers Priority, Honest Operation, and Considerate Service", our business mainly focus on the distribution of electronic components. Line cards we deal with include Microchip, ALPS, ROHM, Xilinx, Pulse, ON, Everlight and Freescale. Main products comprise IC, Modules, Potentiometer, IC Socket, Relay, Connector. Our parts cover such applications as commercial, industrial, and automotives areas.

We are looking forward to setting up business relationship with you and hope to provide you with the best service and solution. Let us make a better world for our industry!



# Contact us

Tel: +86-755-8981 8866 Fax: +86-755-8427 6832

Email & Skype: info@chipsmall.com Web: www.chipsmall.com

Address: A1208, Overseas Decoration Building, #122 Zhenhua RD., Futian, Shenzhen, China











# W23/W31 series

# Toggle or Push/Pull Actuator Thermal P&B Circuit Breaker



# **Features**

- 0.5 amp to 50 amp ratings may be used as on/off switch.
- · Cannot be reset against overload.
- W23 has visible trip indicator band.
- Screw termination.
- Trip-free operation.

### **Agency Approvals**

W23 and W31 are UL 1077 Recognized as Supplementary Protectors. File E69543, and CSA Accepted as Supplementary Protectors (Appliance Component Protectors), File LR15734.

Users should thoroughly review the technical data before selecting a product part number. It is recommended that users also seek out the pertinent approvals files of the agencies/laboratories and review them to ensure the product meets the requirements for a given application.

#### Electrical Data @ +25°C

Calibration: Will continuously carry 100% of rating, may trip between 101% and 134% of rating at 25°C. Must trip at 135% in

Maximum Operating Voltages: 50VDC or 240VAC (to 400 Hz).

**Interrupting Capacity:** 

With 4X Max. Series Fuse Protection

0.5-50 amp models - 1000 amps at 240VAC. 30-50 amp models — 1000 amps at 50VDC.

Without 4X Max. Series Fuse Protection

0.5-25 amp models - 2000 amps at 50VDC. 10-20 amp models — 2000 amps at 120VAC

Resettable Overload Capacity: Ten times rated current.

Dielectric Strength: Over 1,500 volts RMS.

# Maximum Resistance vs. Current Rating @ +25°C

Current Rating in Amps	Maximum Resistance in Ohms ± 30%
1	.61
5	.03
10	.01
15	.006
20	.004
30	.003
40	.002
50	.002

## Mechanical/Environmental Data

Endurance Cycling: More than 6,000 cycles at 100% of rating, or 10,000

mechanical cycles.

Humidity: Will meet requirements of MIL-STD-202, Method 106 Salt Spray: Will meet requirements of MIL-STD-202, Method 101, Test

Condition B

**Termination:** Two #8-32 screw terminals.

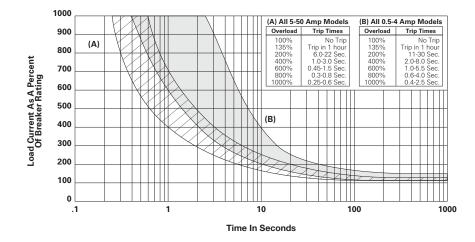
Mounting: W23 — Threaded bushing, 3/8" (9.53mm) diameter.

W31 - Threaded bushing, 15/32" (11.91mm) diameter, with or

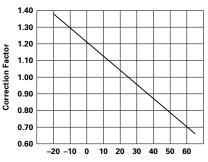
without anti-rotation flats.

Weight: Less than 2 oz. (57g).

# Time Vs. Current Trip Curve @ +25°C




# **Ambient Compensation Chart**



Ambient Temperature In Degrees Centigrade (°C)

To use this chart: Read up from the ambient temperature to the curve, and across to find a correction factor. Multiply the breaker rating by the correction factor to determine the compensated rating. Calculate the overloads in terms of the compensated rating to use the published trip curve.

#### **Ordering Information**



G = Two hex nuts/lockwasher installed

Z = No mounting hardware supplied

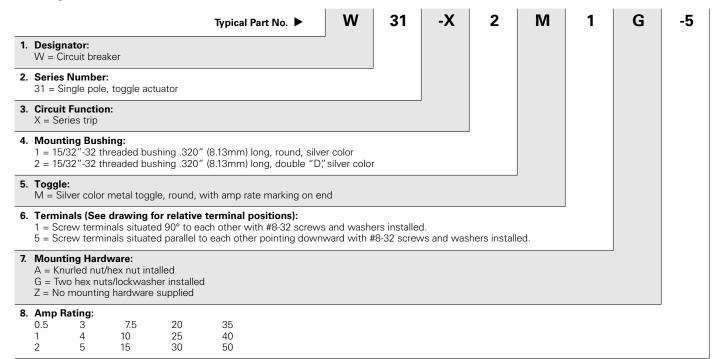
### 8. Amp Rating:

0.5	3	7.5	20	35
1	4	10	25	40
2	5	15	30	50

# Stock Items - Authorized distributors are more likely to stock the following items.

W23-X1A1G-1	W23-X1A1G-7.50	W23-X1A1G-25	W23-X1A1G-50
W23-X1A1G-2	W23-X1A1G-10	W23-X1A1G-30	
W23-X1A1G-3	W23-X1A1G-15	W23-X1A1G-35	
W23-X1A1G-5	W23-X1A1G-20	W23-X1A1G-40	

#### **Ordering Information**



#### Stock Items - Authorized distributors are more likely to stock the following items.

W31-X2M1G-1	W31-X2M1G-10	W31-X2M1G-35
W31-X2M1G-2	W31-X2M1G-15	W31-X2M1G-40
W31-X2M1G-3	W31-X2M1G-20	W31-X2M1G-50
W31-X2M1G-5	W31-X2M1G-25	
W31-X2M1G-7.50	W31-X2M1G-30	

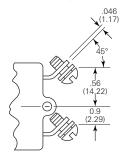


#### **W23 Outline Dimensions**

# **Terminal Style 1**

#### #8-32 SCREWS WITH WASHERS RESET BUTTON IN "ON" POSITION WHITE INDICATOR NOT VISIBLE \_.690 <u>\_</u> (17.53) 3/8-24 THREADED BUSHING AMP RATING .250 (6.35).315 Dia. 1.384 (35.15) 5 (8.00) .46 (11.7) .03 MAX. 388 (.76) (9.86) 0 570 1.600 **→** (14.48) (40.64) \_1.890\_ (48.01) 046 2.035 (51.69)

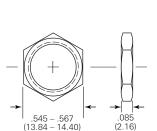
# **Terminal Style 3**



All dimensions are given as inches (mm)

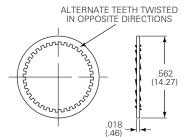
# **Mounting Hardware**

**Hex Nut** (55-001D - Silver Color)



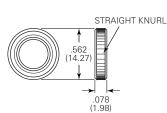
# Lockwasher

(88-006B - Silver Color)

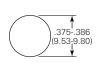


# **Knurled Nut**

(55-008A - Silver Color)

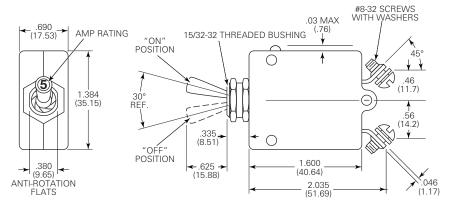




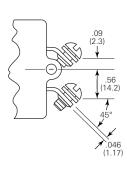


# W31 Outline Dimensions

#### **Terminal Style 1**



# **Terminal Style 5**



**Suggested Mounting Holes** 

# **Mounting Hardware**

# **Hex Nut**

(55-001B - Silver Color)

# Lockwasher

(88-002B - Silver Color)

# **Knurled Nut**

(55-010B - Silver Color)

