

Chipsmall Limited consists of a professional team with an average of over 10 year of expertise in the distribution of electronic components. Based in Hongkong, we have already established firm and mutual-benefit business relationships with customers from, Europe, America and south Asia, supplying obsolete and hard-to-find components to meet their specific needs.

With the principle of "Quality Parts, Customers Priority, Honest Operation, and Considerate Service", our business mainly focus on the distribution of electronic components. Line cards we deal with include Microchip, ALPS, ROHM, Xilinx, Pulse, ON, Everlight and Freescale. Main products comprise IC, Modules, Potentiometer, IC Socket, Relay, Connector. Our parts cover such applications as commercial, industrial, and automotives areas.

We are looking forward to setting up business relationship with you and hope to provide you with the best service and solution. Let us make a better world for our industry!



Contact us

Tel: +86-755-8981 8866 Fax: +86-755-8427 6832

Email & Skype: info@chipsmall.com Web: www.chipsmall.com

Address: A1208, Overseas Decoration Building, #122 Zhenhua RD., Futian, Shenzhen, China









Embedded USB W7EU Series

INFORMATION IN THIS DOCUMENT IS PROVIDED IN RELATION TO WINTEC INDUSTRIES PRODUCTS, AND IS SUBJECT TO CHANGE WITHOUT NOTICE.

NOTHING IN THIS DOCUMENT SHALL BE CONSTRUED AS GRANTING ANY LICENSE, EXPRESS OR IMPLIED.

ALL INFORMATION IN THIS DOCUMENT IS PROVIDED ON AN "AS-IS" BASIS WITHOUT GUARANTEE OR WARRANTY OF ANY KIND.

• Please contact your nearest Wintec representative for the latest updates or additional product information.



Table of Contents

Revision History	3
Features	
Description	
1.0 Performance and Reliability:	
2.0 Functional Block Diagram	
3.0 Physical Dimensions:	
4.0 Mechanical Profile – Side View:	
5.0 Mechanical Profile – Bottom View (Standard):	8
6.0 Mechanical Profile – Top View (Vertical):	
7.0 Pin Specifications and Signal Descriptions:	
8.0 Pin / Signal Descriptions:	
9.0 Electrical Characteristics – DC Parameters:	
10.0 Ordering Information	12



Revision History

Revision	Month	Year	History	
1.00	October	2008	Initial Release (Preliminary)	
1.01	August	2009	Add connector options and mounting heights	
1.02	1.02 October	2009	Add Pin 10 NC configuration as option	
1.02	Octobel	2009	Add SM3252 controller as option	
			Correct mounted connector height	
1.03 October	2009	Correct Typo		
			Update configuration options	
1.04	November	2009	Add Vertical connector configuration Mechanical drawing	
1.05	December	2009	Added pictures of various eUSB configurations	
1.06	January	2010	Updated Block Diagram/Single voltage support	
1.07	June	2010	Updated Storage temp spec/product image for standard	
1.07	.07 June 2010	2010	connector	
1.10	April	2011	Update the Naming guide	



Features:

GENERAL

- Embedded USB 2.0 Device
- SLC NAND type flash
- 5V operational voltage
- Low profile
- RoHS Compliant



PERFORMANCE

- High performance SLC NAND
- Dual Channel seq. RD/WR up to 32/27 MB/s
- Single channel version seq. RD/WR up to 20/20 MB/s
- Low Power consumption

RELIABILITY

- No moving parts
- Capable of withstanding high impact and vibration shocks
- Built-in hardware engine 8/15 bits BCH ECC per 1K bytes
- Endurance up to 1,000,000 Write/Erase cycles
- 10 year typical data retention

COMPATIBILITY

- Fully compatible with USB 2.0 and backward compatible with USB 1.1 specification
- USB Mass Storage Class Specification 1.0
- 10 Pin 2x5 USB Socket with 2mm or 2.54mm pitch

Description:

The Wintec Embedded USB Flash Drive is a robust and reliable high performance storage and backup solution in a compact form factor. Fully USB 2.0 compatible with high data transfer rates. Superior reliability is achieved by using high quality SLC NAND and featuring extensive error correcting capabilities of 8/15 bits per 528 byte sector. Available in capacities from 512MB to 16GB (32GB capacities available using MLC NAND). Wintec's W7EU series embedded USB flash drives are ideal for embedded applications demanding high performance and reliability.



W7EU Series Embedded USB Specification Rev 1.10

Performance and Reliability:

Performance and Reliability			
Performance	Up to 32MB/s (dual); 20MB/s (single)		
ECC	SM3252	15 bit BCH ECC per 528 Bytes	
	SM3255	13/24/48 bit BCH ECC per 1KB	
Endurance	1,000,000 Write / Erase cycles (SLC)		
Data Error Rate	1 in 10 ¹⁵ bits read		
Data Retention	10 years		

Table 1 – Performance and Reliability Data

Environmental Characteristics	
Operating Temperature (ambient)	+70°C Max
Storage Temperature (Min)	-55°C
Storage Temperature (Max)	+150°C
Non-Operating Shock	600G peak @ 2ms pulse
Non-Operating Vibration	5G peak @ 5-500 Hz
Operating Vibration	1.5G peak @ 5-40Hz
ESD	Withstand electrostatic discharge of +/- 4KV

Table 2 – Environmental Characteristics



Functional Block Diagram

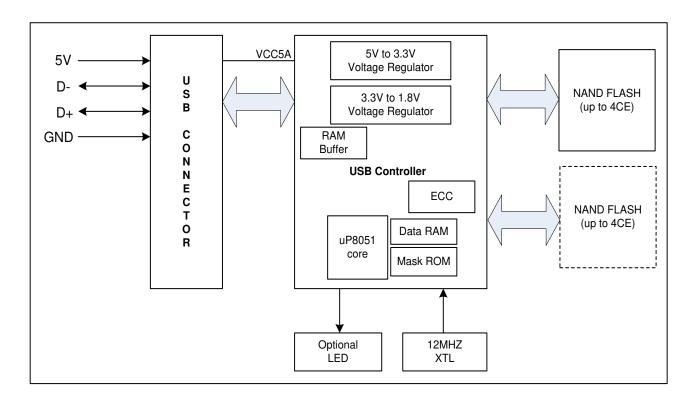


Figure 1




Physical Dimensions:

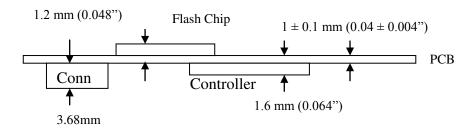
Wintec's Embedded USB module has the following dimensions.

eUSB Physical Specification				
	Low Profile	Standard	Ultra High	Right Angle
PCB length	1.45in. (36.9mm)	1.45in. (36.9mm)	1.45in. (36.9mm)	1.45in. (36.9mm)
PCB width	1.05in. (26.6mm)	1.05in. (26.6mm)	1.05in. (26.6mm)	1.05in. (26.6mm)
Connector pitch	0.08in. (2.00mm)	0.10in. (2.54mm)	0.10in. (2.54mm)	0.10in. (2.54mm)
Mounted connector height	0.110in. (2.80mm)	0.291in. (7.4mm)	0.385in. (9.78mm)	0.334in. (8.50mm)

Table 3 – Physical Dimensions



Mechanical Profile – Side View:



Note: PCB thickness is 40 mils \pm 4 mils (1 \pm 0.1")

Figure 2



Mechanical Profile - Bottom View (Low Profile, Standard and Ultra High):

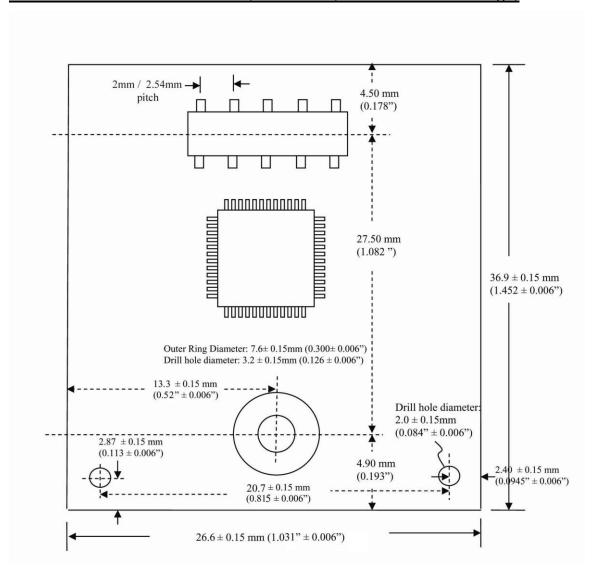


Figure 3

Note: The above dimensions can be used for low profile, standard and ultra high connector configurations. Connector dimensions are listed in Table 3.



Mechanical Profile – Top View (Vertical connector):

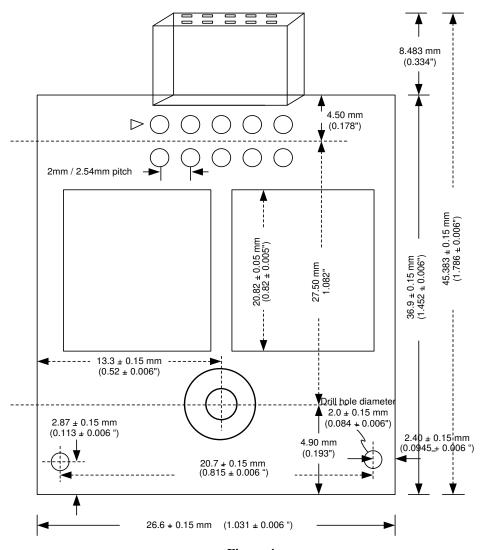


Figure 4

Note: The above dimensions can be used for vertical (right angle) connector configuration.

Connector dimensions are listed in Table 3.



Pin Specifications and Signal Descriptions:

Pin Assignment (Bottom View) for 2x5 Connector:

(Pin pitch of either 2.54mm (0.1") or 2mm is available)

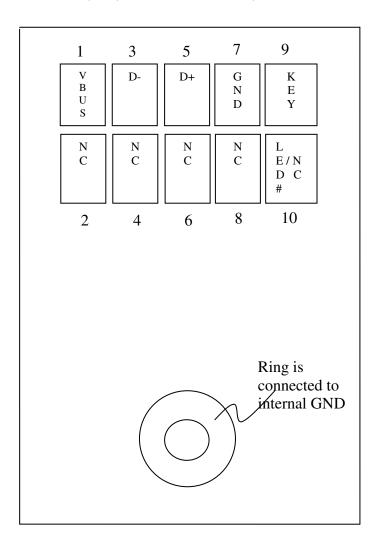


Figure 4



Pin / Signal Descriptions:

	C'anal Name		C'I D
PIN#	Signal Name	Signal Type	Signal Description
1	VBUS	Power	5V Power supply connection
2	NC	Input	No Connect
3	D-	I/O	Negative differential data pin
4	NC	1	No Connect
5	D+	I/O	Positive differential data pin
6	NC - No Connect		No Connect
7	GND	Ground	Ground Connection
8	NC	-	No Connect
9	KEY	Power	KEY
10	LED# (Optional) / NC	LVTTL Output	An Active low, up to 10mA pull-down (see note) to indicate a USB transaction is taking place. The signal enables the user to bring the LED control to external panel display. The pin can be left open if not used.

Table 4 – Pin and Signal Descriptions

Note: An LED indicator is built on module to enable users to visualize the embedded Flash module activities. The LVTTL output driver is capable of sinking 24mA. An optional on-board LED draws 1mA of current (±20%), if installed. If the on-board LED is installed, the maximum external LED# sink current is not to exceed 20mA.

Electrical Characteristics – DC Parameters:

Parameter	Symbol	Min	Nom	Max	Unit
Supply Voltage	VBUS	4.2	5.0	5.5	V
Input Leakage Current		-10	ı	10	μΑ
Output Leakage Current		-10	-	10	μΑ
Peak Voltage on all Lines		-0.5	-	3.6	V
Output High Voltage (V _{OH})	V_{OH}	$2.4 \text{ (at } I_{OH} = -2\text{mA})$	-		V
Output Low Voltage (V _{OL})	V_{OL}		ı	0.4	V
Input High (V _{IH})	$V_{ m IH}$	2.0	-	-	V
Input Low (V _{IL})	$V_{ m IL}$	-0.3	-	0.8	V

Table 5 – DC Parameters



W7EU Series Embedded USB Specification Rev 1.10

Ordering Guide:

Card Capacity	Part Number
512 MB	W7EU512Mtuv(I)-ww0xx-yyy.zz
1 GB	W7EU001Gtuv(I)-ww0xx-yyy.zz
2 GB	W7EU002Gtuv(I)-ww0xx-yyy.zz
4 GB	W7EU004Gtuv(I)-ww0xx-yyy.zz
8 GB	W7EU008Gtuv(I)-ww0xx-yyy.zz
16 GB	W7EU016Gtuv(I)-ww0xx-yyy.zz

(t) Configuration Options

1 : Default (With LED)

T : Pin 10 NC

(u) Disk/Interface Options

X : Removable Disk
T : Fixed Disk

(v) Form Factor Options

C: Embedded 2mm pitch
D: Embedded 2.54mm pitch

E: Embedded 2.54mm pitch High profile F: Through-hole Right Angle Connector

(ww) Controller Options

SM : SM325 S2 : SM3252 S5 : SM3255

Contact Us (US & Int'l):

Wintec Industries OEM Sales

675 Sycamore Drive Milpitas, CA 95035 Ph: 408-856-0500 (Main) Fax: 408-856-0518

oemsales@wintecind.com
http://www.wintecind.com/oem

(xx) NAND Flash IC Mfg. & Die Revision

P: Samsung A: A Die M: Micron B: B Die I: Intel C: C Die H: Hynix

(yyy) Component Flash type

001: 1-Nand Flash chip 01D: 1-Nand, Dual Die, 1-CE 1D2: 1-Nand, Dual Die, 2-CE 1Q2: 1-Nand, Quad Die, 2-CE 002: 2-Nand Flash chips 02D: 2-Nand, Dual Die, 1-CE 2D2: 2-Nand, Dual Die, 2-CE 2Q2: 2-Nand, Quad Die, 2-CE

Firmware Revision/Options (Optional)

Please contact the factory for the latest firmware revisions and/or custom labeling and programming identification.



W7EU Series Embedded USB Specification Rev 1.10

About Wintec Industries, Inc.

Wintec, founded in 1988, is headquartered in Milpitas, California. Wintec, a leading third party memory module manufacturer, specializes in a variety of module design and manufacturing, such as memory module, flash module, Handspring module, modem module, game module, etc. Besides a complete line of DDR, SDR, and EDO/FPM legacy memory modules, Wintec also distribute CPU, motherboard, peripherals, PC software, and consumer Flash products (such as MMC, SD, SMC, Compact Flash, PC Card, etc.). With excellent design engineering and manufacturing capability, Wintec provides a wide range of design and manufacturing services for our valuable customers from concept design to final product delivery. Wintec is ISO9001- 2000 certified.

Important Notice

Wintec Industries, Inc. makes no representations or warranties with respect to the contents of this User Guide and specifically disclaims any implied warranties of any product design for any particular purpose. Wintec Industries, Inc. reserves the rights to revise this publication and to make changes from time to time in the content hereof without obligation of Wintec Industries, Inc. to notify any person or organization of such revisions or changes.