

Chipsmall Limited consists of a professional team with an average of over 10 year of expertise in the distribution of electronic components. Based in Hongkong, we have already established firm and mutual-benefit business relationships with customers from, Europe, America and south Asia, supplying obsolete and hard-to-find components to meet their specific needs.

With the principle of "Quality Parts, Customers Priority, Honest Operation, and Considerate Service", our business mainly focus on the distribution of electronic components. Line cards we deal with include Microchip, ALPS, ROHM, Xilinx, Pulse, ON, Everlight and Freescale. Main products comprise IC, Modules, Potentiometer, IC Socket, Relay, Connector. Our parts cover such applications as commercial, industrial, and automotives areas.

We are looking forward to setting up business relationship with you and hope to provide you with the best service and solution. Let us make a better world for our industry!



## Contact us

Tel: +86-755-8981 8866 Fax: +86-755-8427 6832

Email & Skype: info@chipsmall.com Web: www.chipsmall.com

Address: A1208, Overseas Decoration Building, #122 Zhenhua RD., Futian, Shenzhen, China









# SynJet® Wall Wash Cooler 82W

SynJet cooling provides the most reliable thermal management solution available. This LED cooler has been developed by Aavid for cooling wall wash and rectangular track modules and arrays.

- Cools up to 82W<sup>4</sup>
- L10 of 100K Hours at 60°C
- Energy Efficient

- 5 Yr Warranty
- Small Form Factor
- Quiet Acoustics



### Specifications<sup>1</sup>

#### **Thermal & Acoustic**

SynJet Setting <sup>2</sup>	Оs-а <sup>3</sup> Al	TDP <sup>4</sup> (W) ΔT = 30° / 40°C	SPL (dBA) <sup>5</sup>	Wire Connections	
Mid Performance	0.54	56 / 74	25	Red to +VDC Black & Blue to Ground	+VDC GND
Standard Performance	0.58	52 / 69	22	Red to +VDC Black only to Ground	+VDC GND
Silent Performance	0.68	44 / 59	19	Red to +VDC Black & Purple to Ground	+VDC
PWM at 100% duty cycle	0.49	61 / 82	28	Red to +VDC Black only to Ground Blue to PWMSignal	+VDC GND PWM
Heatsink Only (30W)	1.2	25 / 33	N/A	N/A	N/A

#### **Electrical**

	Voltage Cu		urrent (mA) <sup>6</sup>		Voltag		Current (mA) <sup>6</sup>			
SynJet Setting <sup>2</sup>	(VDC) +/- 10%	Imin	lavg	lpeak	Pavg (mW)	e (VDC)	lmin	lavg	Ipeak	Pavg (mW)
Mid			120	240	600	12	10	67	134	800
Standard	5	20	80	160	400			50	100	600
Silent	3		60	120	300			40	80	480
PWM at 100% duty cycle			160	320	800			82	164	980

#### **Environmental**

All Settings	Min	Max	Units	Conditions
Operating Temperature	-40	70	°C	Air temperature surrounding cooler
Storage Temperature	-50	85	°C	Air temperature surrounding cooler
Storage Altitude		15K	m	Above sea level
Operating Relative Humidity	5	95	%	Non-condensing
Weight		400	g	SynJet with AI heat sink
Reliability		100K	hrs	L10 @ 60°C
Regulatory Compliance				RoHS, UL, FCC Part 15 Class B, CE

#### Mechanical

<sup>&</sup>lt;sup>6</sup> The SynJet has a time varying current. The current waveform is sinusoidal and the average current (lavg) is used to calculate the average power consumption (Pavg) at nominal input voltage (VDC). See the Electrical section in the Product Design Guide for a detailed explanation.



1 Aavid Circle Laconia, NH 03246

Pł w

Phone: 1.855.322.2843 www.aavid.com

MKTG-DOC-00138 Revision

March 2018

<sup>&</sup>lt;sup>1</sup> All values are typical at 25°C unless otherwise stated.

<sup>&</sup>lt;sup>2</sup> The Level Select model should be used for discrete performance settings. Follow the instructions in the Product Design Guide for adjusting settings.

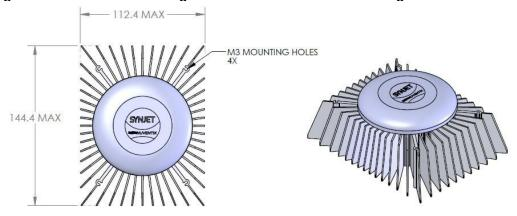
<sup>&</sup>lt;sup>3</sup> Thermal resistance values are given as reference only and are measured in free air without airflow obstructions. Thermal resistance is measured from the bottom middle of the heat sink to ambient air measured at the inlet to the SynJet, with a heat source at least 15cm<sup>2</sup> using the 60 W reference heat sink. Actual thermal performance may vary by application and final product design should be tested to assure proper thermal performance.

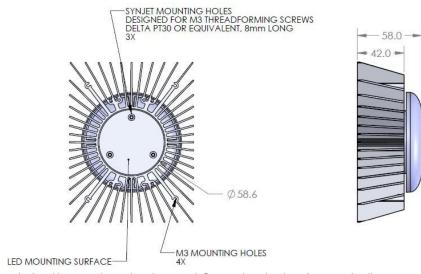
<sup>&</sup>lt;sup>4</sup> Thermal Design Power is based on a 30°C or 40°C temperature rise of heat sink mounting surface above ambient temperature around cooler.

<sup>&</sup>lt;sup>5</sup> Sound Pressure Level is measured at 1 meter distance per ISO 7779.



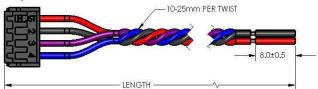
#### SynJet Cooling Solution shown with Configurable heat sink - Round Mounting Plate





All dimensions are nominal and in mm unless otherwise stated. See product drawings for more detail.

#### SynJet Wire Harness



#### **Connector Pinout**

Pin	Wire Color	Symbol	Description
1	Red	+VDC	5 V or 12 V depending on model
2	Black	GND	Ground
3	Purple	CTRL2	Input for Level Select model Status signal for PWM model
4	Blue	CTRL1	Input for Level Select model PWM input for PWM model

IMPORTANT: SynJets should be completely wired to the power supply before the power supply is energized. The power supply should be turned off before the SynJet Cooler is disconnected. SynJet Coolers are not designed for "hot swap" or "hot plug" applications.

#### **Part Numbers**

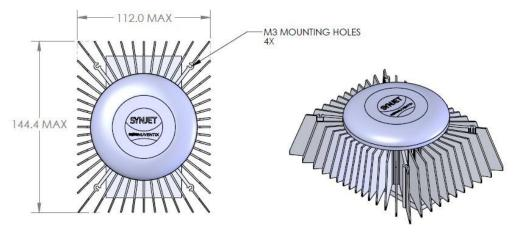
Part Number	Description	Notes
NX200100	SynJet, ZFlow 90, Level Select, 5V, Black	Configurable to discrete performance settings
NX200101	SynJet, ZFlow 90, PWM, 5V, Black	Use with PWM input to control performance setting
NX200102	SynJet, ZFlow 90, Level Select, 12V, Black	Configurable to discrete performance settings
NX200103	SynJet, ZFlow 90, PWM, 12V, Black	Use with PWM input to control performance setting
NX300132	Heatsink, 82W, Wall Washer, Configurable, Black, Round Al insert	Contact sales for other heatsink options
NX300143	Heatsink, 82W, Wall Washer, Bridgelux RS, Tridonic Linear, Black, Round Mounting Plate, Alinsert	Contact sales for other heatsink options
NX300144	Heatsink, 82W, Wall Washer, Citizen CLL050, Philips SLM, Black, Round Mounting Plate, Alinsert	Contact sales for other heatsink options
NX300145	Heatsink, 82W, Wall Washer, Fortimo HBMt, Zhaga B4 LES1, LES2, LES3, Black, Round Mounting Plate, Al insert	Contact sales for other heatsink options
WALLS-C4150-001	Wire Harness, 4-Wire, 150 mm Length	Contact sales for other wire harness options
WALLS-C4600-001	Wire Harness, 4-Wire, 600 mm Length	Contact sales for other wire harness options

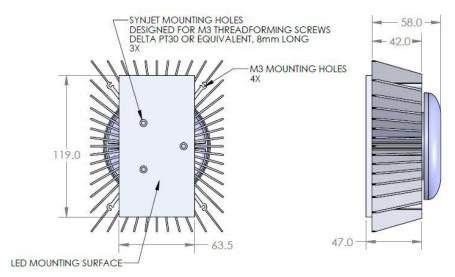


1 Aavid Circle Laconia, NH 03246 Phone: 1.855.322.2843 www.aavid.com MKTG-DOC-00138 Revision E02 March 2018



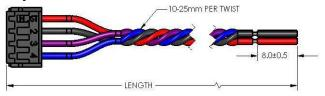
#### SynJet Cooling Solution shown with Configurable heat sink - Rectangular Mounting Plate





All dimensions are nominal and in mm unless otherwise stated. See product drawings for more detail.

#### SynJet Wire Harness



#### **Connector Pinout**

Pin	Wire Color	Symbol	Description
1	Red	+VDC	5 V or 12 V depending on model
2	Black	GND	Ground
3	Purple	CTRL2	Input for Level Select model Status signal for PWM model
4	Blue	CTRL1	Input for Level Select model PWM input for PWM model

IMPORTANT: SynJets should be completely wired to the power supply before the power supply is energized. The power supply should be turned off before the SynJet Cooler is disconnected. SynJet Coolers are not designed for "hot swap" or "hot plug" applications.

#### **Part Numbers**

Part Number	Description	Notes
NX200100	SynJet, ZFlow 90, Level Select, 5V, Black	Configurable to discrete performance settings
NX200101	SynJet, ZFlow 90, PWM, 5V, Black	Use with PWM input to control performance setting
NX200102	SynJet, ZFlow 90, Level Select, 12V, Black	Configurable to discrete performance settings
NX200103	SynJet, ZFlow 90, PWM, 12V, Black	Use with PWM input to control performance setting
NX300134	Heatsink, 82W, Wall Washer, Configurable, Black, Rectangular Mounting Plate, Al insert	Contact sales for other heatsink options
NX300146	Heatsink, 82W, Wall Washer, Fortimo HBM, Xicato XLM, Black, Rectangular Mounting Plate, Al insert	Contact sales for other heatsink options
WALLS-C4150-001	Wire Harness, 4-Wire, 150 mm Length	Contact sales for other wire harness options
WALLS-C4600-001	Wire Harness, 4-Wire, 600 mm Length	Contact sales for other wire harness options

Aavid reserves the right to make changes to the products or information contained herein without notice. No liability is assumed as a result of their use or applications. For additional information, please contact Aavid directly.



Phone: 1.855.322.2843 www.aavid.com MKTG-DOC-00138 Revision

E02 March 2018







1 Aavid Circle Laconia, NH 03246

Phone: 1.855.322.2843 www.aavid.com MKTG-DOC-00138 Revision

B E02 March 2018