

Chipsmall Limited consists of a professional team with an average of over 10 year of expertise in the distribution of electronic components. Based in Hongkong, we have already established firm and mutual-benefit business relationships with customers from, Europe, America and south Asia, supplying obsolete and hard-to-find components to meet their specific needs.

With the principle of "Quality Parts, Customers Priority, Honest Operation, and Considerate Service", our business mainly focus on the distribution of electronic components. Line cards we deal with include Microchip, ALPS, ROHM, Xilinx, Pulse, ON, Everlight and Freescale. Main products comprise IC, Modules, Potentiometer, IC Socket, Relay, Connector. Our parts cover such applications as commercial, industrial, and automotives areas.

We are looking forward to setting up business relationship with you and hope to provide you with the best service and solution. Let us make a better world for our industry!



Contact us

Tel: +86-755-8981 8866 Fax: +86-755-8427 6832

Email & Skype: info@chipsmall.com Web: www.chipsmall.com

Address: A1208, Overseas Decoration Building, #122 Zhenhua RD., Futian, Shenzhen, China







Honeywell



LimitlessTM Wireless Global Limit Switches WGLA Series



Limitless™ WGLA Series Wireless Global Limit Switch

The Limitless™ product line combines the best of MICRO SWITCH™ global limit switches with the latest commercial off-the-shelf wireless technology. Wireless enabled limit switches can be used for position sensing and presence/absence detection for a vast number of applications.

The LimitlessTM Series is especially beneficial for remote monitoring applications where wiring or wire maintenance is not physically possible or economically feasible. Combining this greater flexibility with proven harsh duty packaging can result in increased efficiencies and improved protection for machines, equipment, OEMs, and operators.

What makes our wireless solutions better?

- Enables control and/or position notification in remote parts of machinery or manufacturing plants, where wiring is too costly or not possible
- Provides the ability to reconfigure and network multiple interfaces, or point-to-point with unique addresses which allows for adding, subtracting, or relocating Limitless™ inputs with ease
- Lowers installation/maintenance costs by removing the need to wire Limitless™ switches making conduit, strain relief, clips, connectors, and junction boxes unnecessary
- May decrease issues with wire connection integrity and cable degradation on moving equipment



Features and Benefits

WIRELESS DESIGN

Radio (license-free and global): WPAN 802.15.4, 2.4 GHz, point-to-point to deliver **reliable, flexible, and secure wireless transmission**. Enables control and monitoring from remote locations where wiring is too costly or not practical (up to 305 m [1000 ft]).

SEALED FOR HARSH ENVIRONMENTS

The WGLA Series features **IP67**, **NEMA 1**, **4**, **12**, **and 13 sealing**. Sealed zinc die-cast and powder coated enclosure designed to meet the common dimensions and characteristics defined in **EN50041** for easy installation and compatibility with other products in the field.

Range of 305 m [1000 ft]

REMOTE CONTROL AND MONITORING

Enables users to monitor and/or control equipment, access points, and presence/ absence detection in remote locations where wiring is too costly or impractical to install. The WGLA Series consumes ultra-low power to prolong battery life and has **direct or remote mounted antenna options**.

Consumes ultra-low power to prolong battery life

DESIGN OPTIONS

Actuator heads can be **rotated in 90° increments** to allow for flexibility in applications. Multiple actuators can also be applied to any side rotary WGLA Limitless™ switch.

CONFIGURABILITY

Able to configure multiple WGLA options which easily allows for adding, removing, or relocating Limitless™ WGLA switches. Helps to eliminate issues with wire connection integrity on moving equipment.

MINIMIZES COSTS

Minimizes installation/maintenance costs with no wires, conduit, strain relief, clips, connectors, or connection boxes to install or maintain.

Potential Applications

with elements of control, notification, and/or setup



- Valve position
- Crane boom/jib/skew position
- Lifts
- Material handling
- Presses
- CNC equipment
- Construction/Agricultural equipment
- Movable machinery
- Door position
- Hose attachment verification
- Remote or temporary equipment

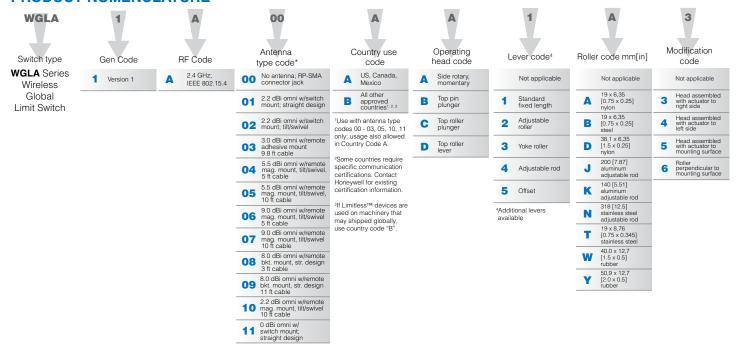
Table 1. Specifications

Characteristic	Parameter Parame			
Series name	WGLA Series			
Product type	Limitless™ Wireless Global Limit Switches			
Availability	global, license-free bands			
Operating force	see specification tables on page 6-7			
Actuator	side rotary, top plunger, top roller, top roller lever			
Lever type	rotary lever included with side rotary – other lever options available			
Housing material	powder coated zinc die-cast			
Housing type	EN 50041			
Radio	WPAN 802.15.4; 2.4GHz point-to-point			
Antenna type	direct or remote mount antenna options; omni directional			
Signal range*	nominal 304 m* for International use (Europe and Australia due to signal restrictions); Nominal 1000 ft* for use in US and Canada			
Battery 3.6 Vdc Lithium Thionyl Chloride; 2/3 AA size (Est. life >1yr) Manufactured by Green Energy, part number ER14335M. Honeywell part number: \				
Sealing	IP67; NEMA 1, 4, 12, 13			
EMC	latest applicable standards: EN 300 328, V1.7.1; EN 61326-1 (2006)			
Shock	IEC 60068-2-27; half sine, 10 g, 6 mS, 3 axis			
Vibration	IEC 60068-2-6; 10-500Hz with 0,35 mm peak-to-peak, 58 Hz to 500 Hz - 5g			
Operating temperature	-40 °C to 85 °C [-40 °F to 185 °F] (side rotary) -25 °C to 85 °C [-13 °F to 185 °F] (all other housing styles)			
Agency approvals and standards	FCC 15.247 Industry Canada RSS 210 ETSI, CE mark ACMA, C-Tick mark IDA, Singapore COFETEL, Mexico KCC, South Korea ANATEL, Brazil SRRC, China WPC, India			
UNSPSC code	20142601			
UNSPSC commodity	20142601			
Sealed	Industrial			

^{*}Actual range will vary depending upon antennas, cables, and site topography.

^{** &}quot;Clear line of sight" is not required to utilize the LimitlessTM technology and thus testing in the actual application will determine suitability.

PRODUCT NOMENCLATURE



* See Table 3 for additional information.

Table 2. Limitless™ WGLA Series Order Guide

	Part Number*	Antenna Type	Action	Actuator/Lever
	WGLA1A01 A A1A	2.2 dBi omni straight	side rotary - momentary	19 mm x 6,35 mm [0.75 in x 0.25 in]. nylon roller
	WGLA1A01 A A1B	2.2 dBi omni straight	side rotary - momentary	19 mm x 6,35 mm [0.75 in x 0.25 in] steel roller
	WGLA1A01 A A4J	2.2 dBi omni straight	side rotary - momentary	200 mm aluminum adjustable rod
	WGLA1A01 A B	2.2 dBi omni straight	top pin plunger	-
	WGLA1A01 A C	2.2 dBi omni straight	top roller plunger	-
	WGLA1A01 A D	2.2 dBi omni straight	top roller lever	-
	WGLA1A02 A A1A	2.2 dBi omni tilt & swivel	side rotary - momentary	19 mm x 6,35 mm [0.75 in x 0.25 in] nylon roller
	WGLA1A02 A A1B	2.2 dBi omni tilt & swivel	side rotary - momentary	19 mm x 6,35 mm [0.75 in x 0.25 in] steel roller
	WGLA1A02 A A4J	2.2 dBi omni tilt & swivel	side rotary - momentary	200 mm aluminum adjustable rod
	WGLA1A02 A B	2.2 dBi omni tilt & swivel	top pin plunger	-
	WGLA1A02 A C	2.2 dBi omni tilt & swivel	top roller plunger	-
	WGLA1A02 A D	2.2 dBi omni tilt & swivel	top roller lever	-
	WGLA1A04 A A1A	5.5 dBi omni w/ remote magnetic mount, tilt & swivel, 5 ft cable	side rotary - momentary	19 mm x 6,35 mm [0.75 in x 0.25 in nylon roller
	WGLA1A04 A A1B	5.5 dBi omni w/ remote magnetic mount, tilt & swivel, 5 ft cable	side rotary - momentary	19 mm x 6,35 mm [0.75 in x 0.25 in] steel roller
	WGLA1A04 A A4J	5.5 dBi omni w/ remote magnetic mount, tilt & swivel, 5 ft cable	side rotary - momentary	200 mm aluminum adjustable rod
	WGLA1A04 <u>A</u> B	5.5 dBi omni w/ remote magnetic mount, tilt & swivel, 5 ft cable	top pin plunger	-
	WGLA1A04 A C	5.5 dBi omni w/ remote magnetic mount, tilt & swivel, 5 ft cable	top roller plunger	-
	WGLA1A04 <u>A</u> D	5.5 dBi omni w/ remote magnetic mount, tilt & swivel, 5 ft cable	top roller lever	-
	WGLA1A11 A A1A	0.0 dBi omni, straight	side rotary - momentary	19 mm x 6,35 mm [0.75 in x 0.25 in] nylon roller
	WGLA1A11 <u>A</u> A1B	0.0 dBi omni, straight	side rotary - momentary	19 mm x 6,35 mm [0.75 in x 0.25 in] steel roller
	WGLA1A11 A A4J	0.0 dBi omni, straight	side rotary - momentary	200 mm aluminum adjustable rod
	WGLA1A11 A B	0.0 dBi omni, straight	top pin plunger	-
	WGLA1A11 A C	0.0 dBi omni, straight	top roller plunger	-

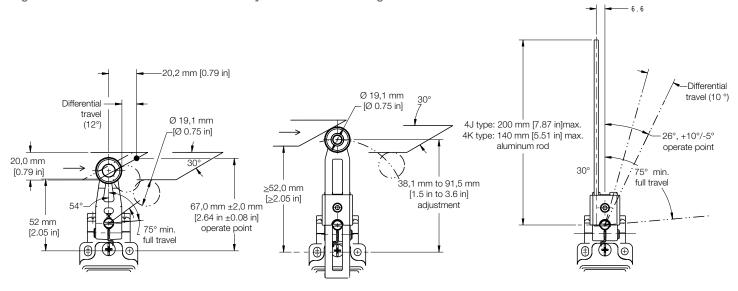
^{*} To order products approved for use outside of the US/Canada/Mexico ($\underline{\mathbf{A}}$ code), simply substitute the appropriate letter after reviewing the product approvals and antenna guidelines contained in this document.

 $[\]mathbf{B}$ = All other approved countries

Operating Force, Refer to Figure(s)	Pretravel	Overtravel	Differen- tial Travel	Operating Point	Free Position
1	26° +10°/-5°	75°	12°	67,0 mm ±2,0 mm [2.64 in ±0.08 in]	-
1	26° +10°/-5°	75°	12°	67,0 mm ±2,0 mm[2.64 in ±0.08 in]	-
1	26° +10°/-5°	75°	12°	26° +10°/-5°	_
2	2,5 mm [0.10 in]	7,0 mm [0.28 in]	0,9 mm [0.035 in]	35,0 mm ±1,5 mm [1.38 in ±0.06 in]	37,5 mm [1.48 in]
2, 3	2,5 mm [0.10 in]	7,0 mm [0.28 in]	0,9 mm [0.035 in]	48,0 mm \pm 1,5 mm [1.89 in \pm 0.06 in] (linear actuation) 58,0 mm \pm 2,0 mm [2.28 in \pm 0.08 in] (cam actuation)	50,5 mm [2.00 in]
4, 5	4,2 mm [0.165 in]	9,0 mm [0.35 in]	3,0 mm [0.012 in]	61,0 mm ±1,5 mm [2.40 in ±0.06 in] (pin actuation) 67,0 mm ±2,0 mm [2.64 in ±0.08 in] (cam actuation)	65,2 mm [2.57 in]
1	26° +10°/-5°	75°	12°	67,0 mm ±2,0 mm [2.64 in ±0.08 in]	-
1	26° +10°/-5°	75°	12°	67,0 mm ±2,0 mm [2.64 in ±0.08 in]	-
1	26° +10°/-5°	75°	12°	26° +10°/-5°	_
2	2,5 mm [0.10 in]	7,0 mm [0.28 in]	0,9 mm [0.035 in]	35,0 mm ±1,5 mm [1.38 in ±0.06 in]	37,5 mm [1.48 in]
2, 3	2,5 mm [0.10 in]	7,0 mm [0.28 in]	0,9 mm [0.035 in]	48,0 mm ±1,5 mm [1.89 in ±0.06 in] (linear actuation) 58,0 mm ±2,0 mm [2.28 in ±0.08 in] (cam actuation)	50,5 mm [2.00 in]
4, 5	4,2 mm [0.165 in]	9,0 mm [0.35 in]	3,0 mm [0.012 in]	61,0 mm ±1,5 mm [2.40 in ±0.06 in] (pin actuation) 67,0 mm ±2,0 mm [2.64 in ±0.08 in] (cam actuation)	65,2 mm [2.57 in]
1	26° +10°/-5°	75°	12°	67,0 mm ±2,0 mm [2.64 in ±0.08 in]	_
1	26° +10°/-5°	75°	12°	67,0 mm ±2,0 mm [2.64 in ±0.08 in]	_
1	26° +10°/-5°	75°	12°	26° +10°/-5°	_
2	2,5 mm [0.10 in]	7,0 mm [0.28 in]	0,9 mm [0.035 in]	35,0 mm ±1,5 mm 1.38 in ±0.06 in]	37,5 mm [1.48 in]
2, 3	2,5 mm [0.10 in]	7,0 mm [0.28 in]	0,9 mm [0.035 in]	48,0 mm \pm 1,5 mm [1.89 in \pm 0.06 in] (linear actuation) 58,0 mm \pm 2,0 mm [2.28 in \pm 0.08 in] (cam actuation)	50,5 mm [2.00 in]
4, 5	4,2 mm [0.165 in]	9,0 mm [0.35 in]	3,0 mm [0.012 in]	61,0 mm \pm 1,5 mm [2.40 in \pm 0.06 in] (pin actuation) 67,0 mm \pm 2,0 mm [2.64 in \pm 0.08 in] (cam actuation)	65,2 mm [2.57 in]
1	26° +10°/-5°	75°	12°	67,0 mm ±2,0 mm [2.64 in ±0.08 in]	_
1	26° +10°/-5°	75°	12°	67,0 mm ±2,0 mm [2.64 in ±0.08 in]	-
1	26° +10°/-5°	75°	12°	26° +10°/-5°	_
2	2,5 mm [0.10 in]	7,0 mm [0.28 in]	0,9 mm [0.035 in]	35,0 mm ±1,5 mm [1.38 in ±0.06 in]	37,5 mm [1.48 in]
2, 3	2,5 mm [0.10 in]	7,0 mm [0.28 in]	0,9 mm [0.035 in]	48,0 mm ±1,5 mm [1.89 in ±0.06 in] (linear actuation) 58,0 mm ±2,0 mm [2.28 in ±0.08 in] (cam actuation)	50,5 mm [2.00 in]

OPERATING FORCE DIAGRAMS

Figure 1. Limitless™ WGLA Series Side Rotary Heads • Cam and Angular Actuation



Limitless™ WGLA side rotary heads, cam actuation (no rod lever)

Maximum operating force: 9,7 N [2.2 lb]
Maximum disconnect force: 11,4 N [2.6 lb]
Maximum operating velocity: 85 m/s [33.5 in/s]
Minimum operating velocity: 8,5 mm/s [0.33 in/s]
Maximum operating frequency: 120 ops/minute

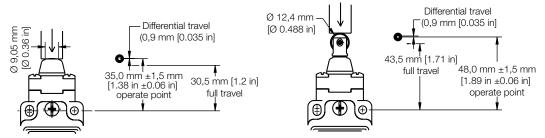
Limitless™ WGLA side rotary heads, angular actuation

Maximum operating torque/force: 0,33 Nm [2.9 in-lb] Maximum disconnect torque: 0,385 Nm [3.4 in-lb]

Maximum operating degrees: 1290 Minimum operating degrees: 13

Maximum operating frequency: 120 ops/minute

Figure 2. Limitless™ WGLA Series Plunger Heads • Linear Actuation



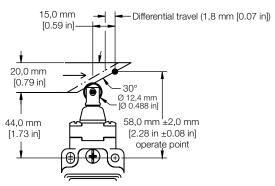
Limitless™ WGLA plunger heads, linear actuation

Maximum operating force: 16 N [3.6 lb]
Maximum disconnect force: 27 N [6.0 lb]
Maximum operating velocity: 0,1 m/s [3.9 in/s]
Minimum operating velocity: 1,0 mm/s [0.04 in/s]
Maximum operating frequency: 120 ops/minute

OPERATING FORCE DIAGRAMS

Figure 3. Limitless™ WGLA Series Top Roller Plunger Head

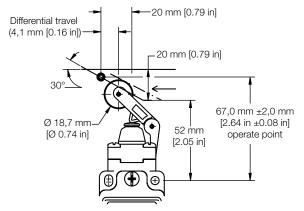
Cam Actuation



Limitless™ WGLA top roller plunger head, cam actuation

Maximum operating force: 9,3 N [2.1 lb]
Maximum disconnect force: 15,6 N [3.5 lb]
Maximum operating velocity: 0,17 m/s [6.7 in/s]
Minimum operating velocity: 1,7 mm/s [0.067 in/s]
Maximum operating frequency: 120 ops/minute

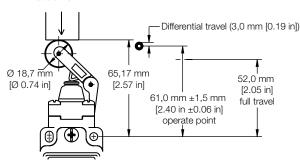
Figure 5. Limitless™ WGLA Series Top Lever Head • Cam Actuation



Limitless™ WGLA top roller lever head, cam actuation

Maximum operating force: 5,5 N [1.2 lb] Maximum disconnect force: 7,0 N [1.6 lb] Maximum operating velocity: 0,29 m/s [11.4 in/s] Minimum operating velocity: 2,9 mm/s [0.11 in/s] Maximum operating frequency: 120 ops/minute

Figure 4. Limitless™ WGLA Series Top Roller lever Head • Pin Actuation



Limitless™ WGLA top roller lever head, pin actuation

Maximum operating force: 9,5 N [2.1 lb]
Maximum disconnect force: 12 N [2.7 lb]
Maximum operating velocity: 0,17 m/s [6.7 in/s]
Minimum operating velocity: 1,7 mm/s [0.067 in/s]
Maximum operating frequency: 120 ops/minute

PRODUCT DIMENSIONS

Figure 6. Limitless™ WGLA Series Side Rotary/1.5 in lever

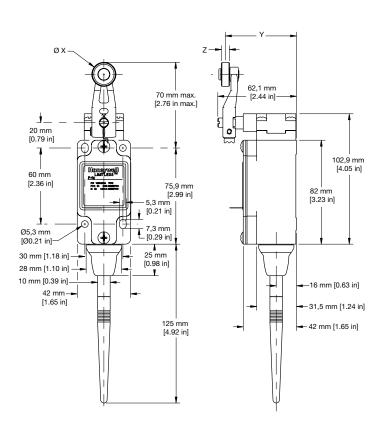


Figure 6. Specification Table (refer to Figure 6 above)

Lever	Roller Material	X Dim.	Y Dim.	Z Dim.
GLZ51A	Nylon	19,1 mm [0.75 in]	55,9 mm [2.20 in]	6,4 mm [0.25 in]
GLZ51B	Steel	19,1 mm [0.75 in]	55,9 mm [2.20 in]	6,4 mm [0.25 in]
GLZ51T	Stainless steel	19,1 mm [0.75 in]	56,8 mm [2.24 in]	8,8 mm [0.35 in]
GLZ51Y	Rubber	50 mm [1.97 in]	66,1 mm [2.60 in]	10,0 mm [0.39 in]

Figure 7. Limitless™ WGLA Series Side Rotary/adjust. lever

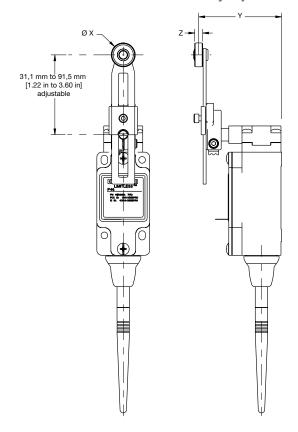


Figure 7. Specification Table (refer to Figure 7 above)

Lever	Roller Material	X Dim.	Y Dim.	Z Dim.
GLZ52A	Nylon	19,1 mm [0.75 in]	65,9 mm [2.59 in]	6,4 mm [0.25 in]
GLZ52B	Steel	19,1 mm [0.75 in]	65,9 mm [2.59 in]	6,4 mm [0.25 in]
GLZ52D	Nylon	38,1 mm [1.5 in]	65,9 mm [2.59 in]	6,4 mm [0.25 in]
GLZ52E	Nylon	19,1 mm [0.75 in]	79,4 mm [3.13 in]	33,1 mm [1.30 in]
GLZ52W	Rubber	40 mm [1.57 in]	71,5 mm [2.81 in]	12,7 mm [0.50 in]
GLZ52Y	Rubber	50 mm [1.97 in]	68,8 mm [2.71 in]	10,0 mm [0.39 in]

Figure 8. Limitless™ WGLA Series Side Rotary/Adjustable Rod Figure 9. Limitless™ WGLA Series Top Plunger Lever -3,2 mm [0.13 in] -6,6 mm [0.26 in] GLZ54J: 201.5 mm [7.93 in] GLZ54K: 141 mm [5.55 in] GLZ54J: 200 mm [7.87 in] max. GLZ54K: 140 mm [5.51 in] max. aluminum rod 60,9 mm -16,0 mm ±1,5 mm -[2.4 in]- $[0.63 \text{ in } \pm 0.06 \text{ in}]$ 36,8 mm C [1.45 in] 44,8 mm 37,5 mm [1.48 in] 1.76 in 0 free position \bigoplus Klomsywell PN Noneywell 70 VOLUME FOC D - 000 C D - 4004 \oplus

Figure 10. Limitless™ WGLA Series Top Roller Plunger

16,0 mm ±1,5 mm [0.63 in ±0.06 in] 16,0 mm ±1,5 mm [0.63 in ±0.06 in] 13,0 mm [0.51 in] 7,9 mm [0.31 in] Steel roller_ 14 mm [0.55 in] 4,7 mm -[0.19 in] Ø18,7 mm [0.74 in] 65,2 mm Ø12,4 mm [2.57 in] 50,5 mm [2.00 in] [Ø0.49 in] free position free position 35 mm [1.38 in] (⊕ Noneywell Noneywell LeartLess Per villatore 7/70 POC II: CUR-MINISTRA E D. 4(MA-MINISTRA)

Figure 11. Limitless™ WGLA Series Top Roller Arm

Table 3. Antenna Listings/Order Code Specifications

Antennas can be ordered with the LimitlessTM Wireless switches by inserting the **Antenna Type Code** into the part number as shown in the nomenclature. Also, switches can be ordered without antennas, by using the "00" Antenna Type Code in the part number. Antennas may also be ordered separately using the **Part Numbers** below.

	Part Number (if ordered separately)	Antenna Type Code (if ordered with a wireless switch)		Antenna Design	Antenna Gain (dBi)	Connector/ Mounting	Dimensions
	WAN01RSP	01		straight	2.2	RP-SMA plug/direct mount	Ø 9,91 mm x 112,78 mm L [Ø 0.39 in x 4.44 in L]
/	WAN02RSP	02		tilt/swivel	2.2	RP-SMA plug/direct mount	Ø 9,91 mm x 112,78 mm L [Ø 0.39 in x 4.44 in L]
	WAN03RSP	03		flat	3.0	RP-SMA plug/adhesive mount	Ø 7,87 mm x 22,1 mm W x 4,57 mm D [Ø 0.31 in x 0.87 in W x 0.18 in D] 3 m [9 ft] cable
	WAN04RSP*	with a WAMM100RSP-005 base with 1,52 m [5 ft] of cable	with a WAMM100RSP-010 base with 3,05 m [10 ft] of cable	tilt/swivel	5.5	RP-SMA plug/direct mount	Ø 12,7 mm x 208,28 mm L [Ø 0.50 in x 8.20 in L]
	WAN05RSP*	with a WAMM100RSP-005 base with 1,52 m [5 ft] of cable	with a WAMM100RSP-010 base with 3,05 m [10 ft] of cable	tilt/swivel	9.0	RP-SMA plug/direct mount	Ø 12,7 mm x 384,05 mm L [Ø 0.50 in x 15.12 in L]
	WAN06RNJ*	with a WCA200RNPRSP-002 coax cable assembly 0,682 m [2 ft]	with a WCA200RNPRSP-010 coax cable assembly 3,05 m [10 ft]	straight	8.0	RP-N jack/ bracket	Ø 33,5 mm x 427,9 mm L [Ø 1.32 in x 16.85 in L]
	WAN07RSP	11		straight	0.0	RP-SMA plug/direct mount	Ø 8,0 mm x 30 mm L [Ø 0.32 in x 1.18 in L]
6	WAN09RSP	-		low profile mobile	3.0	RP-SMA plug/mag- netic	Ø 76,2 mm x 115 mm L [Ø 3.0 in x 4.54 in L] 4,57 m [15 ft] cable
	WAN10RSP	-		straight	5.0	RP-SMA plug/mag- netic	Ø 76,2 mm x 230,1 mm L [Ø 3.0 in x 9.06 in L] 1,52 m [5 ft] cable
	WAN11RSP*	-		low profile mobile dome	4.0	RP-SMA plug/thru- hole screw	Ø 39 mm x 42,4 mm L [Ø 1.54 in x 1.67 in L]

 $^{^{\}star}$ Not allowed for use with Country Code "B" Limitless $^{\text{TM}}$ products

^{**} See Tables 4 and 5 for accessory descriptions

ACCESSORIES

Table 4. Cable and Coax Accessories

	Listing	Description
(a) (a)	WCA200RNPRSP-002	Limitless [™] Series wireless cable assembly wth 200 Series cable, 2 ft length, reverse polarity N plug to reverse polarity SMA plug, use only with WAN06RNJ antenna
	WCA200RNPRSP-010	Limitless™ Series wireless cable assembly wth 200 Series cable, 10 ft length, reverse polarity N plug to reverse polarity SMA plug, use only with WAN06RNJ antenna
	WCA200RNJRSP-002	Limitless [™] Series wireless cable assembly wth 200 Series cable, 2 ft length, reverse polarity SMA jack to reverse polarity SMA plug
	WCA200RNJRSP-005	Limitless [™] Series wireless cable assembly wth 200 Series cable, 5 ft length, reverse polarity SMA jack to reverse polarity SMA plug
	WCA200RNJRSP-010	Limitless™ Series wireless cable assembly wth 200 Series cable, 10 ft length, reverse polarity SMA jack to reverse polarity SMA plug
	WCA200RNJRSP-015	Limitless™ Series wireless cable assembly wth 200 Series cable, 15 ft length, reverse polarity SMA jack to reverse polarity SMA plug
	WCA200RNJRSP-020	Limitless™ Series wireless cable assembly wth 200 Series cable, 20 ft length, reverse polarity SMA jack to reverse polarity SMA plug

Table 5. Base Accessories

Table 5. Base Accesso	Table 5. Base Accessories					
	Listing	Description				
	WAMM100RSP -005	Magnetic antenna base with 5 ft [1.52 m] of cable with reverse polarity SMA plug				
0	WAMM100RSP-010	Magnetic antenna base with 10 ft [3.05 m] of cable with reverse polarity SMA plug				
	WPB1	WPMM wireless panel-mount reciever mounting bracket				
D	WPR1	WPMM wireless panel-mount receiver retainer				

LIMITLESS™ ACCESSORIES: WGLA SERIES LEVERS



























This Honeywell datasheet supports the following Limitless™ WGLA Series Listings

For use in US, Canada, and Mexico WGLA1A00AA WGLA1A00AA4J WGLA1A00AB WGLA1A00AC WGLA1A00AD WGLA1A01AA1A WGLA1A01AA1B WGLA1A01AA4J	WGLA1A04AC WGLA1A06AA4N WGLA1A11AA1A WGLA1A11AA1B WGLA1A11AA4J WGLA1A11AB WGLA1A11AC For use in all other approved countries	WGLA1A02BA2B WGLA1A02BA4J WGLA1A02BB WGLA1A02BC WGLA1A02BD WGLA1A04BA1A WGLA1A04BA1B WGLA1A04BA4J WGLA1A04BB WGLA1A04BC
WGLA1A01AB WGLA1A01AC WGLA1A01AD WGLA1A02AA1A WGLA1A02AA1B WGLA1A02AA1T WGLA1A02AA2B WGLA1A02AA3B WGLA1A02AA4J WGLA1A02AA4J WGLA1A02AB WGLA1A02AB WGLA1A02AC WGLA1A02AD WGLA1A04AA1A WGLA1A04AA1B WGLA1A04AA4J WGLA1A04AAB	WGLA1A00BA WGLA1A00BA1B WGLA1A00BA2B WGLA1A00BA4J WGLA1A00BB WGLA1A00BC WGLA1A00BD WGLA1A01BA1A WGLA1A01BA1B WGLA1A01BA4J WGLA1A01BA4J WGLA1A01BB WGLA1A01BB WGLA1A01BC WGLA1A01BD WGLA1A01BD WGLA1A02BA1A WGLA1A02BA1B	WGLA1A11BA1A WGLA1A11BA1B WGLA1A11BA2B WGLA1A11BB WGLA1A11BC

ADDITIONAL INFORMATION

The following associated literature is available on the Honeywell web site at sensing.honeywell.com:

- Product installation instructions
- Product range guide
- Product brochure
- White Paper: Limitless™ Switches Offer Unlimited Benefits

AWARNING PERSONAL INJURY

DO NOT USE these products as safety or emergency stop devices or in any other application where failure of the product could result in personal injury.

Failure to comply with these instructions could result in death or serious injury.

WARNING

MISUSE OF DOCUMENTATION

- The information presented in this product sheet is for reference only. Do not use this document as a product installation guide.
- Complete installation, operation, and maintenance information is provided in the instructions supplied with each product.

Failure to comply with these instructions could result in death or serious injury.

WARRANTY/REMEDY

Honeywell warrants goods of its manufacture as being free of defective materials and faulty workmanship. Honeywell's standard product warranty applies unless agreed to otherwise by Honeywell in writing; please refer to your order acknowledgement or consult your local sales office for specific warranty details. If warranted goods are returned to Honeywell during the period of coverage, Honeywell will repair or replace, at its option, without charge those items it finds defective. The foregoing is buyer's sole remedy and is in lieu of all other warranties, expressed or implied, including those of merchantability and fitness for a particular purpose. In no event shall Honeywell be liable for consequential, special, or indirect damages.

While we provide application assistance personally, through our literature and the Honeywell website, it is up to the customer to determine the suitability of the product in the application.

Specifications may change without notice. The information we supply is believed to be accurate and reliable as of this printing. However, we assume no responsibility for its use.

Find out more

Honeywell serves its customers through a worldwide network of sales offices, representatives and distributors. For application assistance, current specifications, pricing or name of the nearest Authorized Distributor, contact your local sales office.

To learn more about Honeywell's sensing and control products, call +1-815-235-6847 or 1-800-537-6945, visit sensing.honeywell.com, or e-mail inquiries to

info.sc@honeywell.com

Sensing and Control Honeywell 1985 Douglas Drive North Golden Valley, MN 55422

