

Chipsmall Limited consists of a professional team with an average of over 10 year of expertise in the distribution of electronic components. Based in Hongkong, we have already established firm and mutual-benefit business relationships with customers from, Europe, America and south Asia, supplying obsolete and hard-to-find components to meet their specific needs.

With the principle of "Quality Parts, Customers Priority, Honest Operation, and Considerate Service", our business mainly focus on the distribution of electronic components. Line cards we deal with include Microchip, ALPS, ROHM, Xilinx, Pulse, ON, Everlight and Freescale. Main products comprise IC, Modules, Potentiometer, IC Socket, Relay, Connector. Our parts cover such applications as commercial, industrial, and automotives areas.

We are looking forward to setting up business relationship with you and hope to provide you with the best service and solution. Let us make a better world for our industry!



Contact us

Tel: +86-755-8981 8866 Fax: +86-755-8427 6832

Email & Skype: info@chipsmall.com Web: www.chipsmall.com

Address: A1208, Overseas Decoration Building, #122 Zhenhua RD., Futian, Shenzhen, China







Resistors

MELF Resistors

AEC-Q200

WRM Series

- High reliability
- Predictable pulse handling capability
- Tolerances down to 0.1%
- TCR down to 5 ppm/°C







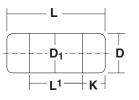
All parts are Pb-free and comply with EU Directive 2011/65/EU amended by (EU) 2015/863 (RoHS3)

Electrical Data

		WRM 0102	WRM 0204	WRM 0207		
Power rating @70°C	watts	0.2	0.25	0.4		
Resistance Range	ohms	8R2-1M0	8R2-1M0 R22-5M1 R22-10M			
Limiting element voltage	volts	200	200 200 250			
TCR	ppm/°C	15, 25, 50, 100 5, 10, 15, 25, 50, 100 15, 25, 50, 100				
Resistance tolerance	%	0.1, 0.25, 0.5, 1, 5				
Standard values		E24 & E96				
Thermal impedance	k/W	250 200 140		140		
Ambient temperature range	°C	-55 to +155 -55 to +125				
Insulation resistance	ohms	>10 ¹⁰				
Zero ohm jumper current rating	amps	2 4				
Zero ohm jumper maximum residual resistano	e mΩ	15				

Physical Data

Dimensions (mm) & weight (g)						
Туре	L max	D max	D¹ max	K min	L¹ min	Weight
WRM 0102	2.3	1.35	1.3	0.3	1.1	0.01
WRM 0204	3.7	1.55	1.55	0.5	1.5	0.02
WRM 0207	6.1	2.4	2.4	0.5	2.9	0.08



Construction

A metal film is deposited onto a high dissipation ceramic former to which tin plated teminating caps are fitted.

The resistor is adjusted to value by a helical cut in the film and the body is protected by a lacquer coating.

Marking

Resistance values are colour coded with four bands, three indicating value and one indicating the multiplier. (Note this describes standard marking, but certain values may still be supplied with the addition of a tolerance band following the multiplier.).

Terminations

Material Solderability Plated steel cap.

The pure tin finish produces ageing free contacts on which low melting solders can be used. Dipped area shall be covered with a smooth and bright solder coating after 3 seconds immersion at 215°C.

Solvent Resistance

The body protection and marking are resistant to all normal industrial cleaning solvents suitable for printed circuit boards.



TCR and Tolerance Range

Type Reference	TCR	Tolerance						
		5%	1.0%	0.5%	0.25%	0.1%		
	±100ppm	10R- 1M0	10R- 1M0	-	-	-		
W/DM0103	±50ppm	10R- 1M0	10R- 1M0	8R2-1M0	-	-		
WRM0102	±25ppm	-	100R- 82K	100R- 100K	100R- 82K	100R- 82K		
	±15ppm	-	100R- 56K	100R- 56K	100R- 56K	100R- 56K		
	±100ppm	R22- R91	-	-	-	-		
	±50ppm	-	1R- 5M1	10R- 1M6	22R- 332K	43R- 332K		
W/DM0204	±25ppm	-	4R7- 500K	10R- 500K	22R- 402K	43R- 332K		
WRM0204	±15ppm	-	-	10R- 221K	22R- 221K	43R- 221K		
	±10ppm	-	-	-	22R- 221K	43R- 221K		
	±05ppm	-	-	-	100R- 100K	100R- 100K		
WRM0207	±100ppm	R22- R91	-	-	-	-		
	±50ppm	-	1R- 10M	10R-1M6	-	-		
	±25ppm	-	10R-1M	10R- 680K	51R1- 330K	100R- 100K		
	±15ppm	-	-	51R1- 10K	51R1- 10K	100R- 10K		

^{*} TC 10ppm & 5ppm is specified over the temperature range-10°C to +85°C.

Performance Data

			ΔΕ	ΔR/R			
Test			0102				
iest		75R - 100K	10R - <75R & >100K - 332K	<10R & >332K	All values		
Short time overload*		≤0.05% + 0.01Ω	≤0.1% + 0.01Ω	≤0.25% + 0.05Ω	≤0.25% + 0.05Ω		
Bending test*		≤0.05% + 0.01Ω	≤0.1% + 0.01Ω	≤0.25% + 0.05Ω	≤0.25% + 0.05Ω		
Resistance to soldering heat		≤0.05% + 0.01Ω	≤0.1% + 0.01Ω	≤0.25% + 0.05Ω	≤0.25% + 0.05Ω		
Temperature rapid change		≤0.05% + 0.01Ω	≤0.1% + 0.01Ω	≤0.25% + 0.05Ω	≤0.25% + 0.05Ω		
Endurance*							
Load life	1000h	≤0.15% + 0.05Ω	≤0.15% + 0.05Ω	≤0.3% + 0.05Ω	≤0.5% + 0.05Ω		
	8000h	≤0.3% + 0.05Ω	≤0.3% + 0.05Ω	≤0.6% + 0.05Ω	≤1.0% + 0.05Ω		
	225,000h	≤0.9% + 0.05Ω	≤0.9% + 0.05Ω	≤1.8% + 0.05Ω	≤3.0% + 0.05Ω		
Climatic sequence*		≤0.25% + 0.05Ω	≤0.5% + 0.05Ω	≤1.0% + 0.05Ω	≤1.0% + 0.05Ω		
Damp heat steady state*		≤0.25% + 0.05Ω	≤0.5% + 0.05Ω	≤1.0% + 0.05Ω	≤1.0% + 0.05Ω		
Current noise		<0.05μV/V	<0.25µV/V	<3μV/V	<3μV/V		
Solderability		>95% coverage					
Voltage coefficient		0 to-0.5ppm/V					
Voltage proof		No flashover or breakdown					

^{*} Resistors to be mounted on a PC-board according to IEC 115-1, clause 4.27.1.

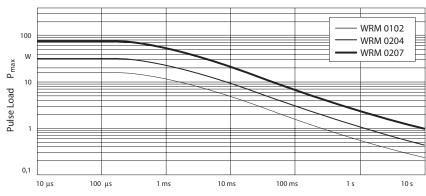
^{*} AEC-Q200 approval applies to all values up to and including 3M4 at TCRs above 5ppm/ $^{\circ}$ C and to zero ohm jumpers.

WRM Series



Single Pulse

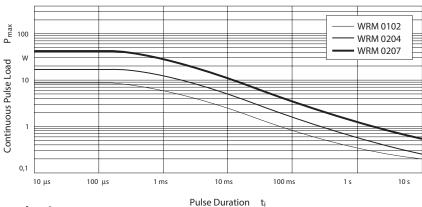
Maximum Pulse Load



Pulse Duration ti

Continuous Pulses

Maximum Pulse Load



Packaging

The WRM 0102 and 0204 resistors are supplied reeled on 8mm blister tape. WRM 0207 resistors are supplied on 12mm blister tape.

Packaging complies with the requirements of IEC 286-3.

Ordering Procedure

Example: WRM0204C-1K0FI (WRM0204, 50ppm/°C, 1 kilohm ±1%, Pb-free)

Example: WRM0204-R000I (WRM0204, zero ohm jumper, Pb-free)



1	2	3	4		5
Туре	TCR	Value	Tolerance	Packing	
WRM0102	V = ±5ppm/°C	3/4 characters	B = ±0.1%	I = Standard	
WRM0204	$T = \pm 10$ ppm/°C	R = ohms	$C = \pm 0.25\%$	0102	3000 / 7" reel
WRM0207	$Y = \pm 15ppm/^{\circ}C$	K = kilohms	$D = \pm 0.5\%$	0204	3000 / 7" reel1
	D = ±25ppm/°C	M = megohms	F = ±1%	0207	1500 / 7" reel
	C = ±50ppm/°C	R000 = Jumper	J = ±5%		
	Z = ±100ppm/°C		Omit for Jumper		
	Omit for Jumper				

Note 1: High precision parts may be supplied on 1000 piece reels – please enquire

General Note