

Chipsmall Limited consists of a professional team with an average of over 10 year of expertise in the distribution of electronic components. Based in Hongkong, we have already established firm and mutual-benefit business relationships with customers from, Europe, America and south Asia, supplying obsolete and hard-to-find components to meet their specific needs.

With the principle of "Quality Parts, Customers Priority, Honest Operation, and Considerate Service", our business mainly focus on the distribution of electronic components. Line cards we deal with include Microchip, ALPS, ROHM, Xilinx, Pulse, ON, Everlight and Freescale. Main products comprise IC, Modules, Potentiometer, IC Socket, Relay, Connector. Our parts cover such applications as commercial, industrial, and automotives areas.

We are looking forward to setting up business relationship with you and hope to provide you with the best service and solution. Let us make a better world for our industry!



# Contact us

Tel: +86-755-8981 8866 Fax: +86-755-8427 6832

Email & Skype: info@chipsmall.com Web: www.chipsmall.com

Address: A1208, Overseas Decoration Building, #122 Zhenhua RD., Futian, Shenzhen, China







# Cree® XLamp® XH-G LED



#### PRODUCT DESCRIPTION

Unlike common plastic packages, XLamp XH LEDs use a ceramic package to deliver the unique combination of high performance and reliability not available elsewhere in mid-power LEDs. The ceramic-based XH LEDs are designed to deliver the long L70 lifetimes of Cree's other high-power LEDs, such as XP or XT LEDs, as well as industry-leading LED efficacy levels.

Optimized for fluorescent replacement lighting applications, such as troffers and panel lights, where high efficacy, long lifetime and smooth appearance are critical, the XH LEDs allow lighting manufacturers to offer products that meet the lifetime expectations of LED technology.

## **FEATURES**

- Package size: 3.0 X 3.0 mm
- Available in white (2200 K and 2600 K - 8300 K), 70-minimum CRI cool white, 80-minimum CRI white and 85- and 90-minimum CRI warm white
- 350 mA maximum drive current
- Viewing angle: 130°
- Reflow solderable JEDEC J-STD-020C compatible
- Unlimited floor life at
  ≤ 30 °C/85% RH
- · RoHS and REACh compliant
- UL® recognized component (E349212)



## **TABLE OF CONTENTS**

Characteristics	. 4
Flux Characteristics	. 3
Relative Spectral Power Distribution	. 4
Relative Flux vs. Junction	
Temperature	. 4
Electrical Characteristics	. 5
Relative Flux vs. Current	. 5
Typical Spatial Distribution	. 6
Thermal Design	. 6
Reflow Soldering Characteristics	. 7
Notes	. 8
Mechanical Dimensions	10
Tape and Reel	11
Packaging	12



# **CHARACTERISTICS**

Characteristics	Unit	Minimum	Typical	Maximum
Thermal resistance, junction to solder point	°C/W		20	
Viewing angle (FWHM)	degrees		130	
Temperature coefficient of voltage	mV/°C		-1.2	
ESD withstand voltage (HBM per Mil-Std-883D)	V			8000
DC forward current	mA			350
Reverse voltage	V			-5
Forward voltage (@ 65 mA, 25 °C)	V		2.9	3.4
LED junction temperature	°C			150



# FLUX CHARACTERISTICS (T<sub>1</sub> = 25 °C)

The following table provides several base order codes for XLamp XH-G LEDs. It is important to note that the base order codes listed here are a subset of the total available order codes for the product family. For more order codes, as well as a complete description of the order-code nomenclature, please consult the XLamp XH Family LED Binning and Labeling document.

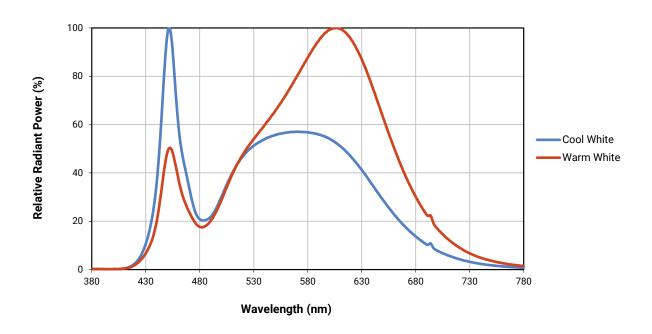
Color	CCT Range		Minimum Luminous Flux @ 65 mA		Calculated Minimum Luminous Flux (lm)*	Order Code
	Min.	Max.	Group	Flux (lm)	300 mA	
Cool White	5000 K	8300 K	J3	26.8	101	XHGAWT-00-0000-00000LX51
Neutral White	3700 K	5000 K	J3	26.8	101	XHGAWT-00-0000-00000LXE5
Warm White	2600 K	3700 K	J3	26.8	101	XHGAWT-00-0000-00000LXE7
warm white	2000 K	2400 K	J2	23.5	88.6	XHGAWT-00-0000-00000LWEA
	5000 K	8300 K	J3	26.8	101	XHGAWT-00-0000-00000BX51
70-CRI White	3700 K	5000 K	J3	26.8	101	XHGAWT-00-0000-00000BXE5
	2600 K	3700 K	J3	26.8	101	XHGAWT-00-0000-00000BXE7
	5000 K	8300 K	J3	26.8	101	XHGAWT-00-0000-00000HX51
80-CRI White	3700 K	5000 K	J3	26.8	101	XHGAWT-00-0000-00000HXE5
80-CRI White	2600 K	3700 K	J3	26.8	101	XHGAWT-00-0000-00000HXE7
	2000 K	2400 K	J2	23.5	88.6	XHGAWT-00-0000-00000HWEA
85-CRI White	2600 K	3200 K	H0	18.1	68.2	XHGAWT-00-0000-00000PVE7
90-CRI White	2600 K	3200 K	H0	18.1	68.2	XHGAWT-00-0000-00000UVE7

## Notes:

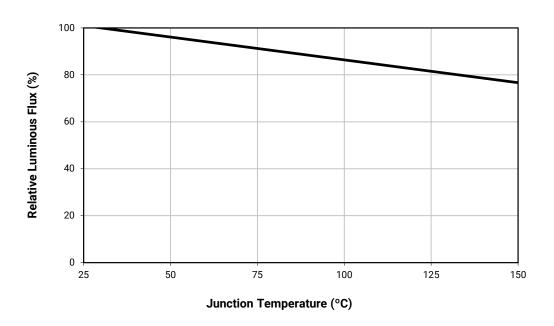
- Cree maintains a tolerance of ±7% on flux and power measurements, ±0.005 on chromaticity (CCx, CCy) measurements and ±2 on CRI measurements. See the Measurements section (page 8).
- Typical CRI for Neutral White, 3700 K 5000 K CCT is 75.
- Typical CRI for Warm White, 2000 K 3700 K CCT is 80.
- Minimum CRI for 70-CRI Minimum Cool White is 70.
- Minimum CRI for 80-CRI Minimum White is 80.
- · Minimum CRI for 85-CRI Minimum White is 85.
- · Minimum CRI for 90-CRI Minimum White is 90.
- \* Calculated flux values at 300 mA are for reference only.



#### **RELATIVE SPECTRAL POWER DISTRIBUTION**

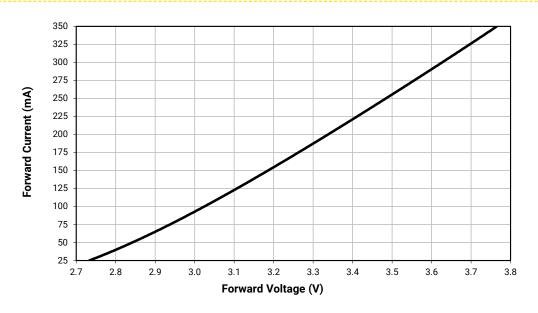


# RELATIVE FLUX VS. JUNCTION TEMPERATURE ( $I_F = 65 \text{ mA}$ )

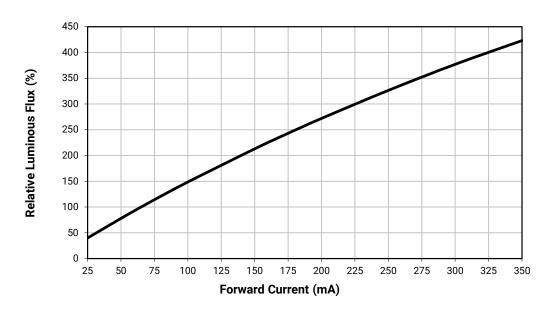




# **ELECTRICAL CHARACTERISTICS (T<sub>1</sub> = 25 °C)**

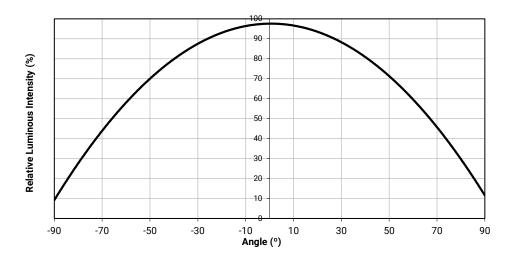


# **RELATIVE FLUX VS. CURRENT (T, = 25 °C)**



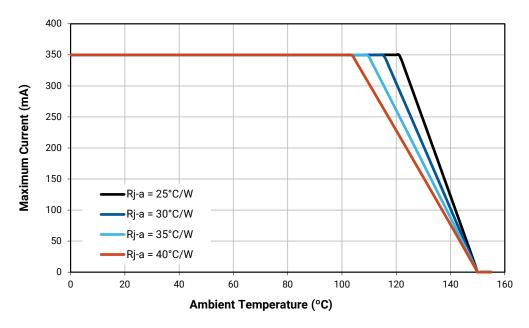


# TYPICAL SPATIAL DISTRIBUTION



#### **THERMAL DESIGN**

The maximum forward current is determined by the thermal resistance between the LED junction and ambient. It is crucial for the end product to be designed in a manner that minimizes the thermal resistance from the solder point to ambient in order to optimize lamp life and optical characteristics.

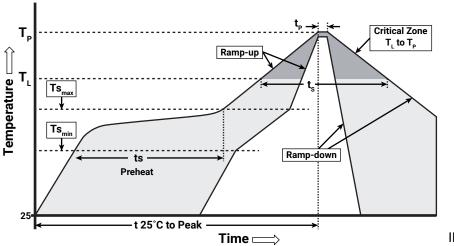




#### **REFLOW SOLDERING CHARACTERISTICS**

In testing, Cree has found XLamp XH-G LEDs to be compatible with JEDEC J-STD-020C, using the parameters listed below. As a general guideline, Cree recommends that users follow the recommended soldering profile provided by the manufacturer of the solder paste used.

Note that this general guideline may not apply to all PCB designs and configurations of reflow soldering equipment.



IPC/JEDEC J-STD-020C

Profile Feature	Lead-Free Solder
Average Ramp-Up Rate (Ts <sub>max</sub> to Tp)	1.2 °C/second
Preheat: Temperature Min (Ts <sub>min</sub> )	120 °C
Preheat: Temperature Max (Ts <sub>max</sub> )	170 °C
Preheat: Time (ts <sub>min</sub> to ts <sub>max</sub> )	65-150 seconds
Time Maintained Above: Temperature (T <sub>L</sub> )	217 °C
Time Maintained Above: Time (t <sub>L</sub> )	45-90 seconds
Peak/Classification Temperature (Tp)	235 - 245 °C
Time Within 5 °C of Actual Peak Temperature (tp)	20-40 seconds
Ramp-Down Rate	1 - 6 °C/second
Time 25 °C to Peak Temperature	4 minutes max.

Note: All temperatures refer to topside of the package, measured on the package body surface.



#### **NOTES**

#### Measurements

The luminous flux, radiant power, chromaticity, forward voltage and CRI measurements in this document are binning specifications only and solely represent product measurements as of the date of shipment. These measurements will change over time based on a number of factors that are not within Cree's control and are not intended or provided as operational specifications for the products. Calculated values are provided for informational purposes only and are not intended as specifications.

## **Pre-Release Qualification Testing**

Please read the LED Reliability Overview for details of the qualification process Cree applies to ensure long-term reliability for XLamp LEDs and details of Cree's pre-release qualification testing for XLamp LEDs.

#### **Lumen Maintenance**

Cree now uses standardized IES LM-80-08 and TM-21-11 methods for collecting long-term data and extrapolating LED lumen maintenance. For information on the specific LM-80 data sets available for this LED, refer to the public LM-80 results document.

Please read the Long-Term Lumen Maintenance application note for more details on Cree's lumen maintenance testing and forecasting. Please read the Thermal Management application note for details on how thermal design, ambient temperature, and drive current affect the LED junction temperature.

# **Moisture Sensitivity**

Cree recommends keeping XLamp LEDs in the provided, resealable moisture-barrier packaging (MBP) until immediately prior to soldering. Unopened MBPs that contain XLamp LEDs do not need special storage for moisture sensitivity.

Once the MBP is opened, XLamp XH-G LEDs may be stored as MSL 1 per JEDEC J-STD-033, meaning they have unlimited floor life in conditions of  $\leq$  30 °C/85% relative humidity (RH). Regardless of storage condition, Cree recommends sealing any unsoldered LEDs in the original MBP.

#### **RoHS Compliance**

The levels of RoHS restricted materials in this product are below the maximum concentration values (also referred to as the threshold limits) permitted for such substances, or are used in an exempted application, in accordance with EU Directive 2011/65/EC (RoHS2), as implemented January 2, 2013. RoHS Declarations for this product can be obtained from your Cree representative or from the Product Documentation sections of www.cree.com.

# **REACh Compliance**

REACh substances of very high concern (SVHCs) information is available for this product. Since the European Chemical Agency (ECHA) has published notice of their intent to frequently revise the SVHC listing for the foreseeable future, please contact a Cree representative to insure you get the most up-to-date REACh SVHC Declaration. REACh banned substance information (REACh Article 67) is also available upon request.



#### **NOTES - CONTINUED**

# **UL® Recognized Component**

Level 4 enclosure consideration. The LED package or a portion thereof has been investigated as a fire and electrical enclosure per ANSI/ UL 8750.

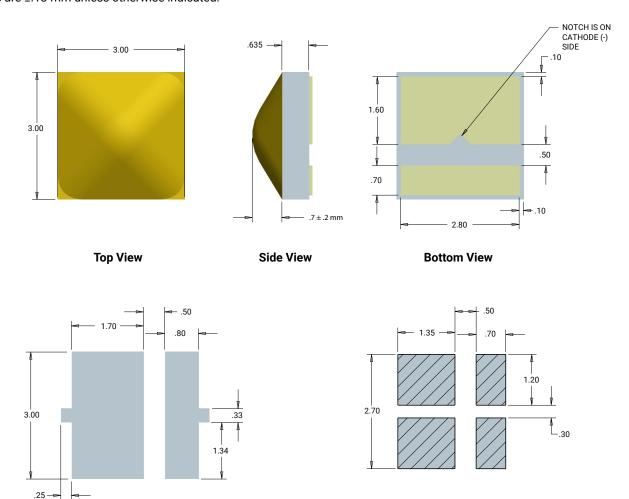
# **Vision Advisory**

WARNING: Do not look at exposed lamp in operation. Eye injury can result. For more information about LEDs and eye safety, please refer to the LED Eye Safety application note.



# **MECHANICAL DIMENSIONS**

All dimensions are ±.13 mm unless otherwise indicated.



**Recommended PC Board Solder Pad** 

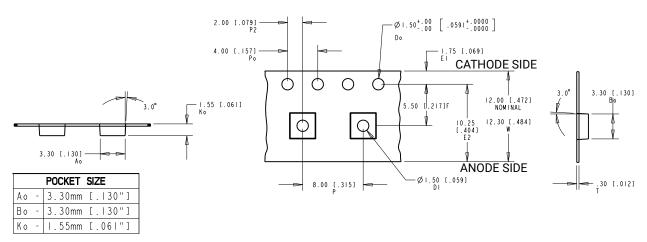
Recommended Metal Stencil Mask (Hatched Area is Open)

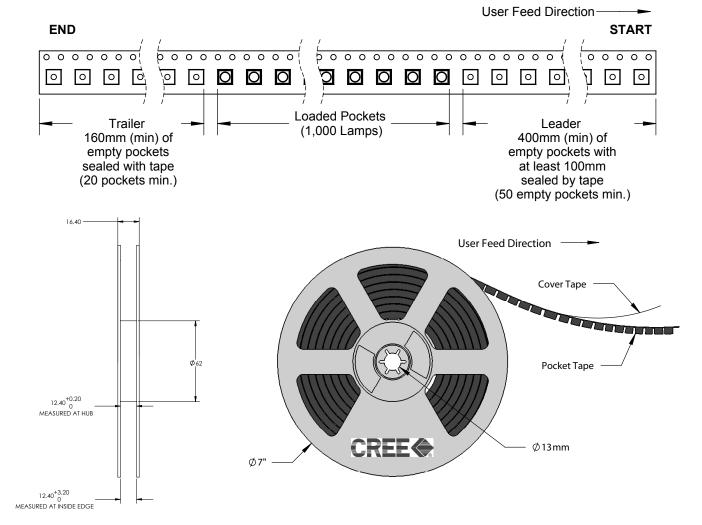


#### **TAPE AND REEL**

All Cree carrier tapes conform to EIA-481D, Automated Component Handling Systems Standard.

All dimensions are ±.13 mm unless otherwise indicated.







#### **PACKAGING**

The diagrams below show the packaging and labels Cree uses to ship XLamp XH-G LEDs. XLamp XH-G LEDs are shipped in tape loaded on a reel. Each box contains only one reel in a moisture barrier bag.

